'G' Scheme

MAHARASHTRA STATE BOARD OF TECHNICAL EDUCATION, MUMBAI TEACHING AND EXAMINATION SCHEME FOR POST S.S.C. DIPLOMA COURSES

COURSE NAME : CIVIL ENGINEERING GROUP

COURSE CODE : CE/CS/CR

DURATION OF COURSE : 6 SEMESTERS

SEMESTER : FIFTH

PATTERN : FULL TIME - SEMESTER

WITH EFFECT FROM 2012-13 DURATION : 16 WEEKS

PAI	PATTERN: FULL TIME - SEMESTER							SCHEWIE : G								
TEACHING EXAMINATION SCHEME					E			SW								
SR. NO	SUBJECT TITLE	Abbrevi ation	bbrevi SUB SCHEME			PAPER HRS. TH (1)		PR (4)		OR (8)		TW (9)		(17500)		
				TH	TU	PR		Max	Min	Max	Min	Max	Min	Max	Min	
1	Estimating and Costing	EAC	17501	03		04	04	100	40			25#	10	25@	10	1
2	Irrigation Engineering	IEN	17502	04			03	100	40	-						1
3	Public Health Engineering	PHE	17503	03		02	03	100	40	25#	10			25@	10	1
4	Concrete Technology	CTE	17504	03		02	03	100	40	-				25@	10	50
5	Design of Steel Structures	DSS	17505	03		02	04	100	40	-				50@	20	50
6	Behavioural Science \$	BSC	17075	01		02						25#	10	25@	10	1
7	Entrepreneurship Development	EDE	17057			02								25@	10	1
8	Professional Practices - III / Industrial Training (Optional)**	PPT	17058			03								50@	20	L
	Total 17							500		25		50		225		50

Student Contact Hours Per Week: 34 Hrs.

THEORY AND PRACTICAL PERIODS OF 60 MINUTES EACH.

Total Marks: 850

@ - Internal Assessment, # - External Assessment, No Theory Examination, \$ - Common to all branches, #* - Online Theory Examination.
 ** Students who have done Industrial Training of four week after fourth semester examination during summer vacation will be exempted from some of the activities of Professional Practices-III of fifth Semester and Assessment of Industrial Training will be done in fifth semester under Professional Practices-III Abbreviations: TH-Theory, TU- Tutorial, PR-Practical, OR-Oral, TW- Term Work, SW- Sessional Work.

- Conduct two class tests each of 25 marks for each theory subject. Sum of the total test marks of all subjects is to be converted out of 50 marks as sessional work (SW).
- > Progressive evaluation is to be done by subject teacher as per the prevailing curriculum implementation and assessment norms.
- Code number for TH, PR, OR and TW are to be given as suffix 1, 4, 8, 9 respectively to the subject code.

Course Name : Civil Engineering Group

Course Code : CE/CS/CR/CV

Semester : Fifth Semester for CE/CS/CR and Sixth Semester for CV

Subject Title : Estimating and Costing

Subject Code : 17501

Teaching and Examination Scheme:

Teaching Scheme					Examinati	on Scheme		
TH	TU	PR	PAPER HRS	TH	PR	OR	TW	TOTAL
03		04	04	100		25#	25@	150

NOTE:

- > Two tests each of 25 marks to be conducted as per the schedule given by MSBTE.
- > Total of tests marks for all theory subjects are to be converted out of 50 and to be entered in mark sheet under the head Sessional Work (SW).

Rationale:

In case of long term planning the prospective cost of the construction project is required for the planning of the budget.

Estimating and Costing determines the prospective costs of the construction project in accordance to the plans and specifications for various items of works. Quality of material, type of labour, equipments, tools, transport cost affects the rates of an item of the work. The rates of completed item of the work vary from place to place. However, learner will be able to determine the quantities and cost with reasonable accuracy and in accordance with the standards as per IS: 1200.

The topic on approximate estimate is useful for calculating approximate cost of the building / roads etc. which is further useful for the making budget provisions in the planned works.

The information on detailed estimate based on measurements and the rate of completed item of work is useful in finding comparatively accurate costs of each item of work and total cost of the buildings / roads / structures etc. which is useful for preparation of tender documents and thereafter for the execution of the work.

The rate analysis of an item of work shall help in finding out the rate per unit on the basis of material cost, labour cost, contractors profit and other probable miscellaneous expenditure required for the completed item of the work for actual execution of the works as per lead and lift.

Thus the subject shall strongly help to build professionalism among the learner by providing the knowledge and estimating skills at the project sites along with the use of software's / programmes of estimating which makes learner a perfect professional civil engineer.

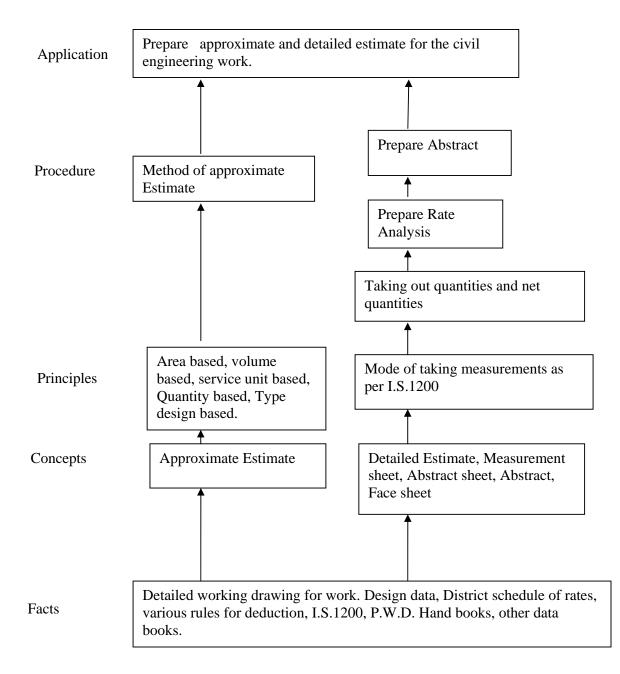
General Objectives:

Student will be able to:

- Understand units and modes of measurements of various items of work.
- Know the method of preparation of approximate estimates of various civil engineering works.

- Apply knowledge of preparation of check list of items of construction, rate analysis for preparation of detailed estimate of various civil engineering works.
- Understand the preparation of bill of quantities by taking measurements of completed item of work and rate of the item
- Apply computer software's to prepare estimate of building works.

Learning Structure:



Contents: Theory

	Topic and Contents	Hours	Marks
-	1. Introduction		
-	ïc objectives:		
\triangleright	Define and state purpose of estimating and costing.		
\succ	List different methods of approximate estimate.		
\succ	Collect local rates of materials, labour and equipments along with		
	local terms used.		
Conte	nts:		
• • •	Estimates- Meaning of the term estimating and costing, purpose of estimating and costing. Types of estimates and their purpose Approximate estimate- Plinth area rate method, Cubical content method, Service unit method, Typical bay method, Approximate quantity method. Problems on plinth area rate method and use of service unit method for selection of service units for different types of buildings. Detailed estimate- Detailed estimate, revised estimate,	04	08
	supplementary estimate, revised and supplementary estimate, repair and maintenance estimate and their uses in practical situation.		
Topic	2. Mode of measurement and brief specifications		
-	ic objectives:		
-	State units and modes of measurement and payments for various		
	items of works.		
\triangleright	Apply rules of deductions for openings as per IS 1200.		
	Use standard formats of measurement sheet, abstract sheet and face		
	sheet.		
		06	12
Conte		00	12
•	Units of measurement and desired accuracy as per IS: 1200, Rules of deduction for openings as per IS:1200 for brick work, plastering and		
	pointing.		
•	Sequence of execution and brief description / specification of items of work as per PWD/GOVT.		
	DSR, Standard formats of measurement sheet, Abstract sheet, face sheet.		
Topic	3. Preparation of estimate		
-	ic objectives:		
	Collect the data regarding cost/Sq.m for various types of buildings		
	as per PWD and local rates.		
	Prepare approximate estimates of various civil engineering works.		
	Understand various items of works of different civil engineering structures.		
	Prepare check list for civil engineering works.	22	40
	Apply methods of taking out quantities.		
	Adopt procedure of preparing detailed estimate of RCC framed structures and Load bearing structures.		
	Prepare bar bending schedule of RCC works.		
	Apply various methods for earth work computation.		
	Incorporate various provisions to be made in detailed estimate.		

Topic and Contents	Hours	Marks
Contents:		
3.1 Approximate Estimate (16 Marks)		
• Plinth area/carpet area/Super built up area of building by using PWD		
rates and local rates		
• Estimates of roads, highway, railways, bridges/culverts, irrigation		
projects and water supply projects.		
3.2 Detailed Estimate (12 Marks)		
• Data required for detailed estimate		
• Steps in preparation of detailed estimate		
• Preparing check list of RCC framed structure building/roads, listing		
of approximate % of steel required for various RCC members.		
• Methods for taking out quantities by Long wall and Short wall		
method, Centre line method.		
• Taking out quantities of various items of building (RCC framed		
structure and Load bearing structure), road work as per PWD		
method.		
3.3		
• Bar bending schedule and steel quantities calculation for footing,		
column, beam, slab and chajja.		
• Earthwork computation-Meaning and methods, calculation of		
earthwork quantity for roads and canal by average cross sectional		
area method, mid sectional method, Prismoidal formula method.		
• Provisions to be made in detailed estimate for contingencies, work		
charged establishment, centage charges, water supply and sanitary		
arrangements, internal electrification etc.		
• Meaning of the terms- Prime cost, Provisional sum, provisional		
quantities, Day work		
Fopic 4. Rate Analysis		
Specific objectives:		
> Understand definition, purpose and concept of rate analysis.		
> Collect local rates of materials, labours and hiring charges of tools		
and plants with transportation charges.		
> Understand the concept of lead and lift.		
Prepare rate analysis of various items of work.		
Contents:		
4.1		
• Definition, purpose, importance of rate analysis, factors affecting	10	24
rate analysis, procedure of rate analysis.	10	27
• Meaning of term lead, lift, task work, material rate and labour		
charges, conveyance capacity of different types of vehicle,		
transportation of materials and charges, categories of labours, their		
rates, overhead charges, contractors profit, work charge		
establishment and water charges.		
4.2		
• Preparing rate analysis of different items of work- excavation, PCC,		
RCC Footing, brick masonry, stone masonry, RCC work (column,		
beam, lintel, slab etc.), flooring, plastering, DPC, Wood work for		
doors and windows frames and shutters.	1	1

Topic and Contents	Hours	Marks
Topic 5. Estimate for Civil Engineering works		
Specific objectives:		
Prepare estimate for different civil engineering works		
▶ Prepare sample estimate by using computer software / Excel		
programme.		
Contents:	06	16
• Preparation of detailed estimate for: 6 to10 users septic tank, and		
Community well.		
• Preparation of detailed estimate for a small RCC slab culvert.		
• Use of computer / software / programmes for detailed estimate preparation of building works.		
Total	48	100

Practicals: Skills to be developed

Intellectual Skills:

- 1. List various items of work with the units in a civil engineering structures.
- 2. Calculate quantities of various items of works

Motor Skills:

- 1. Prepare rate analysis.
- 2. Prepare detailed estimate of civil engineering structures.

List of Assignments:

- 1. Understand the importance of estimate & costing, types of estimates of estimate & requirements of an estimator.
- 2. Read interpret civil Engineering drawings prepare book list (item wise list) for detailed estimation and understand the unit of measurement.
- 3. Understand brief specifications & collection of market rates for charges for tools & plants.
- 4. Prepare approximate estimates for various Civil Engineering works.
- 5. Prepare detailed estimate of buildings part I Taking Quantities & preparation of the measurement sheet
 - a) Residential building Load bearing structure
 - b) Community Hall-R.R.C. framed structure.
- 6. Prepare rate analysis to different items measurements of Civil Engineering works.
- 7. Prepare detailed estimate of two storeyed (R.C.C.framed) residential building.
- 8. Calculate quantity by field measurements and prepare bill of quantities for building items.

- 9. Prepare detailed estimate of new road by taking out quantities of earthwork by midsection or mean area method.
- 10. Taking out quantities of the earthwork for a road profile of 500m. length by using Excel / any other area method.
- 11. Prepare detailed estimate of
 - a) Septic tank / community well.
 - b) Slab culvert / pipe culvert.

Learning Resources:

Books:

Sr. No.	Title	Author	Publisher
01	Estimating and Costing in Civil Engineering	B.N. Dutta	UBS Publishers Distributors Pvt. Ltd., New Delhi
02	Estimating and Costing, Specification and Valuation in Civil Engineering	M. Chakraborti	M. Chakraborti, Kolkata
03	Estimating and Costing	S.C. Rangwala	Charotar Publication, Anand
04	Estimating and Costing	G.S. Birdie	Dhanpat Rai and Sons.
05	Civil Engineering Estimating Vol. 1	B.S.Patil	Orient longman,mumbai
06	Estimating construction costs (fifth edition)	Robert L. Peurifoy Garold D. Oberlender	Tata McGraw Hill Education Private Ltd, New Delhi

1. CDs, PPTs Etc.:

Q.E. PRO software or any equivalent Software

2. IS, BIS and International Codes:

Sr. No.	Title
01	IS-1200- Method of measurement of building and civil engineering works
02	District Schedule of rate of PWD

3. Websites:

- a) www.maharashtra.gov.in
- b) www.mahapwd.com
- c) www.cpwd.com
- d) www.newtonindia.com
- e) www. ensoftindia.com

Course Name : Civil Engineering Group Course Code : CE/CS/CR/CV Semester : Fifth for CE/CS/CR and Sixth for CV Subject Title : Irrigation Engineering Subject Code : 17502

Teaching and Examination Scheme:

Teaching Scheme					Examinati	on Scheme		
TH	TU	PR	PAPER HRS	TH	PR	OR	TW	TOTAL
04			03	100				100

NOTE:

- > Two tests each of 25 marks to be conducted as per the schedule given by MSBTE.
- > Total of tests marks for all theory subjects are to be converted out of 50 and to be entered in mark sheet under the head Sessional Work (SW).

Rationale:

Agriculture is the main occupation of majority of Indian Population. But Agricultural productivity is very low because of uncertainty of rainfall. Scientifically planned and developed Irrigation systems have been ensuring enhanced productivity of agriculture sector due to assured water supply to crops. There are inherent huge amount water losses in major projects and major projects are complex from the view point of operation, management and maintenance. Medium, minor and micro irrigation schemes have proved to be easier to develop and maintain and are highly efficient also.

The topics on hydrology, rainfall, runoff, yield and maximum flood discharge will be useful for reservoir planning. Information on duty, delta, base period, crop pattern and command area will be used for ascertaining crop water requirement. Various topics on data collection for irrigation project will be useful for irrigation site investigation.

Topics on earthen, gravity dams and spillway will be useful during construction of medium, minor irrigation schemes. The contents on Bandhra Irrigation, Percolation Tank and micro irrigation will be useful, for construction, maintenance of minor irrigation scheme. Topics on Diversion headwork will be useful for efficient and effective planning of barrages and weirs

Topics on canals with their types, canal, CD works and canal maintenance will be guiding factor for deciding canal alignment, location of various CD works, various maintenance parameters for a canal including the prevailing field practices.

Thus the diploma engineer is exposed to understand various factors at the planning, construction, operation, maintenance and repairs of various irrigation schemes. This will further enable a learner to come up as resourceful professional in the area of irrigation engineering. This

8

w.e.f Academic Year 2012-13

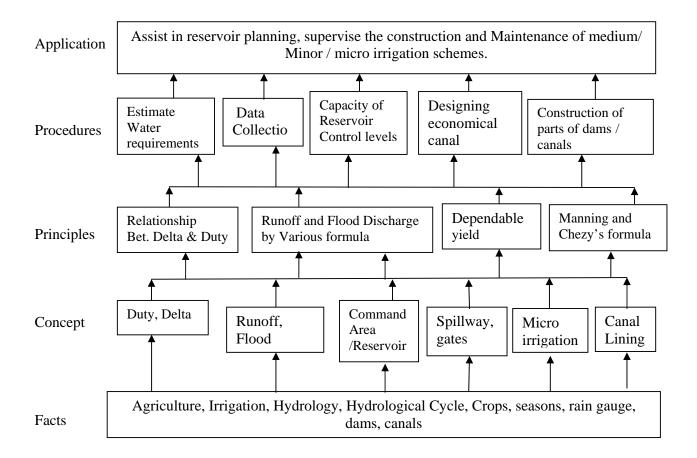
may aim at optimum use of water with minimum loss of water and achieve maximum productivity and yield.

General Objectives:

Students will be able to

- 1. Appreciate need of Irrigation
- 2. Understand Water Requirements of a command area
- 3. Understand aspects of Reservoir Planning.
- 4. Understand Construction and maintenance of Earthen and Gravity Dams
- 5. Understand Minor / Micro Irrigation Schemes.
- 6. Understand Construction and Maintenance of Canals and structures.

Learning Structure:



Theory

Topic 1. Introduction to Irrigation and Hydrology: Specific Objectives > Classify irrigation projects. > Classify irrigation projects. > Classify irrigation, Classification of irrigation on the basis of purpose and administration. 10 12 Advantages and ill effects of irrigation, methods of irrigation-such as surface 10 13. Concept of Irrigation, Classification of irrigation of rain fall, rainfall intensity 10 14. Rain Gauge-Symons rain gauge, automatic rain gauge, its construction and functioning average rainfall, nethods of calculating average rainfall, nethods of a catchment, determination of dependable yield. 10 12 1.6 Concept of Maximum Flood Discharge (MFD), Computation of Maximum Flood Discharge by Physical indication of past floods and by flood discharge top water requirement of a command area. 2 12 12 1.7 Yield and Dependable yield of a catchment, determination of dependable yield. 2	Topic and Contents	Hours	Marks
 Classify irrigation projects. Classify irrigation. Estimate runoff and flood discharge. Calculate dependable yield from a catchment Concept of Irrigation, Classification of irrigation on the basis of purpose and administration. Advantages and ill effects of irrigation, methods of irrigation-such as surface Concept of hydrology, Hydrologic cycle, Definition of rain fall ,rainfall intensity Calculate dependable yield from a catchment for an gauge, its construction and functioning average rainfall, methods of calculating average rainfall. Stanoff, Factors affecting Run off, Computation of run off Using Inglis formula, Stranges and Binnie's tables. Concept of Maximum Flood Discharge (MFD), Computation of Maximum Flood Discharge by Physical indication of past floods and by flood discharge formulae-Inglis and Dickens formula. Simple numerical problems. Topic 2. Water Requirement of Crops And Reservoir Planning: Specific Objectives: Estimate crop water requirement of a command area. Calculate reservoir capacity to meet the crop water demand of a command area. Calculate reservoir capacity to meet the crop water demand of a command area. Cropping seasons in Maharashtra. Definition of terms – Crop period, base period, Duty, Delta, CCA, GCA, intensity of irrigation, factors affecting duty, relation between duty, delta and base period. Problems on vater requirement and capacity of canal. Modified Penman method .Assessment of irrigation roject. area capacity curve, Silting of reservoir, rate of silting , factors affecting silting , Fixing Control levels and respective storage in reservoir. Simple numerical problems on Fixing Control levels. Topic 3. Dams And Spillways Spe			
 Classify irrigation. Estimate runoff and flood discharge. Calculate dependable yield from a catchment Concept of Irrigation, Classification of irrigation on the basis of purpose and administration. Advantages and ill effects of irrigation, methods of irrigation-such as surface Concept of hydrology, Hydrologic cycle, Definition of rain fall ,rainfall intensity Rain Gauge-Symons rain gauge, automatic rain gauge, its construction and functioning average rainfall. Computation of run off Using Inglis formula, Stranges and Binnie's tables. Concept of Maximum Flood Discharge (MFD), Computation of Maximum Flood Discharge by Physical indication of past floods and by flood discharge formulae-Inglis and Dicken;s formula. Simple numerical problems. Calculate reservoir capacity to meet the crop water demand of a command area. Calculate reservoir capacity to meet the crop water demand of a command area. Estimate crop water requirement of a command area. Calculate reservoir capacity to meet the crop water demand of a command area. Enlist data required to be collected for the planning of a reservoir. Fix control levels of a reservoir. Maximum ethod .Assessment of irrigation gato; relation between duty, delta and base period. Problems on water requirement and capacity of canal. Modified Pennan method .Assessment of irrigation gato; reservoir. Simple numerical problems on Fixing Control levels. Survey for irrigation project, data collection for irrigation project. area capacity curve, Silting of reservoir, rate of silting , factors affecting silting , Fixing Control levels and respective storage in reservoir. Simple numerical problems on Fixing Control levels. Describe operation of spillways Specific Objectives: Classify dams. Describe	Specific Objectives		
 Estimate runoff and flood discharge. Calculate dependable yield from a catchment 1.1 Concept of Irrigation, Classification of irrigation on the basis of purpose and administration. 1.2 Advantages and ill effects of irrigation, methods of irrigation-such as surface 1.3 Concept of hydrology, Hydrologic cycle, Definition of rain fall ,rainfall intensity 1.4 Rain Gauge-Symons rain gauge, automatic rain gauge, its construction and functioning average rainfall, methods of calculating average rainfall. 1.5 Runoff, Factors affecting Run off, Computation of run off Using Inglis formula, Stranges and Binnie's tables. 1.6 Concept of Maximum Flood Discharge (MFD), Computation of Maximum Flood Discharge by Physical indication of past floods and by flood discharge formulae-Inglis and Dicken; s formula. Simple numerical problems. 1.7 Yield and Dependable yield of a catchment, determination of dependable yield. Topic 2. Water Requirement of Crops And Reservoir Planning: Specific Objectives: Estimate crop water requirement of a command area. Calculate reservoir capacity to meet the crop water demand of a command area. Calculate reservoir capacity to meet the crop water demand of a command area. Cropping seasons in Maharashtra. Definition of terms - Crop period, base period, Duty, Delta, CCA, GCA, intensity of irrigation, factors affecting duty, relation between duty, delta and base period. Problems on water requirement and capacity of canal. Modified Penman method .Assessment of irrigation water. Sliting of reservoir, rate of silting , factors affecting silting , Fixing Control levels and respective storage in reservoir. Simple numerical problems on Fixing Control levels. Sulting of reservoir, rate of silting , facto	Classify irrigation projects.		
 Calculate dependable yield from a catchment 1.1 Concept of Irrigation, Classification of irrigation on the basis of purpose and administration. 1.2 Advantages and ill effects of irrigation, methods of irrigation-such as surface 1.3 Concept of hydrology, Hydrologic cycle, Definition of rain fall ,rainfall intensity 1.4 Rain Gauge-Symons rain gauge, automatic rain gauge, its construction and functioning average rainfall. computation of run off Using Inglis formula, Stranges and Binnie's tables. 1.6 Concept of Maximum Flood Discharge (MFD), Computation of Maximum Flood Discharge by Physical indication of past floods and by flood discharge formulae-Inglis and Dicken;s formula. Simple numerical problems. 1.7 Yield and Dependable yield of a catchment, determination of dependable yield. Topic 2. Water Requirement of Crops And Reservoir Planning: Specific Objectives: Estimate crop water requirement of a command area. Calculate reservoir capacity to meet the crop water demand of a command area. Enlist data required to be collected for the planning of a reservoir. Fix control levels of a reservoir. Cropping seasons in Maharashtra. Definition of terms - Crop period, base period, Duty, Delta, CCA, GCA, intensity of irrigation, factors affecting duty , relation between duty, delta and base period. Problems on water requirement and capacity of canal. Modified Pennan method. Assessment of irrigation water. Survey for irrigation project, data collection for irrigation project. area capacity curve, Silting of reservoir, rate of silting , factors affecting silting , Fixing Control levels and respective storage in reservoir. Simple numerical problems on Fixing Control levels. Classify dams. Describe coperatio	Classify irrigation.		
1.1 Concept of Irrigation, Classification of irrigation on the basis of purpose and administration. 1 1.2 Advantages and ill effects of irrigation, methods of irrigation-such as surface 10 1.3 Concept of hydrology, Hydrologic cycle, Definition of rain fall ,rainfall intensity 10 1.4 Rain Gauge-Symons rain gauge, automatic rain gauge, its construction and functioning average rainfall, methods of calculating average rainfall. 10 1.5 Runoff, Factors affecting Run off, Computation of run off Using Inglis formula, Stranges and Binnie's tables. 1.6 Concept of Maximum Flood Discharge (MFD), Computation of Maximum Flood Discharge (MFD), Computation of methods and by flood discharge formulae-Inglis and Dickens formula. Simple numerical problems. 1.7 Yield and Dependable yield of a catchment, determination of dependable yield. 7.7 Yield and Dependable yield of a catchment, determination of a reservoir. > 12 8 Entist data required to be collected for the planning of a reservoir. > 12 8 Entist data required to be collected for the planning of a reservoir. 12 1.1 * 12 18 0 Cropping seasons in Maharashtra. Definition of terms – Crop period, base period, Duty, Delta, CCA, GCA, intensity of irrigation project, ata collection for irrigation project. area capacity curve, 18 1.2 . Survey for irrigation project, data collection for irriging on project. area capacity curve,	Estimate runoff and flood discharge.		
1.1 Concept of Irrigation, Classification of irrigation on the basis of purpose and administration. 1 1.2 Advantages and ill effects of irrigation, methods of irrigation-such as surface 10 1.3 Concept of hydrology, Hydrologic cycle, Definition of rain fall ,rainfall intensity 10 1.4 Rain Gauge-Symons rain gauge, automatic rain gauge, its construction and functioning average rainfall, methods of calculating average rainfall. 10 1.5 Runoff, Factors affecting Run off, Computation of run off Using Inglis formula, Stranges and Binnie's tables. 1.6 Concept of Maximum Flood Discharge (MFD), Computation of Maximum Flood Discharge (MFD), Computation of methods and by flood discharge formulae-Inglis and Dickens formula. Simple numerical problems. 1.7 Yield and Dependable yield of a catchment, determination of dependable yield. 7.7 Yield and Dependable yield of a catchment, determination of a reservoir. > 12 8 Entist data required to be collected for the planning of a reservoir. > 12 8 Entist data required to be collected for the planning of a reservoir. 12 1.1 * 12 18 0 Cropping seasons in Maharashtra. Definition of terms – Crop period, base period, Duty, Delta, CCA, GCA, intensity of irrigation project, ata collection for irrigation project. area capacity curve, 18 1.2 . Survey for irrigation project, data collection for irriging on project. area capacity curve,	Calculate dependable yield from a catchment		
and administration. 1.2 Advantages and ill effects of irrigation, methods of irrigation-such as surface 1.3 Concept of hydrology, Hydrologic cycle, Definition of rain fall ,rainfall intensity 10 12 1.4 Rain Gauge-Symons rain gauge, automatic rain gauge, its construction and functioning average rainfall, methods of calculating average rainfall. 10 12 1.5 Runoff, Factors affecting Run off, Computation of run off Using Inglis formula, Stranges and Binnie's tables. 10 12 1.6 Concept of Maximum Flood Discharge (MFD), Computation of Maximum Flood Discharge by Physical indication of past floods and by flood discharge formulae-Inglis and Dickens formula. Simple numerical problems. 17 Yield and Dependable yield of a catchment, determination of dependable yield. 10 12 Topic 2. Water Requirement of Crops And Reservoir Planning: Specific Objectives: Estimate crop water requirement of a command area. > Calculate reservoir capacity to meet the crop water demand of a command area. 10 12 Specific Objectives: > Estimate crop water requirement of a command area. 10 12 0 12 12 18 Ortion between duty, delta and base period. 0 12 12 A corting firing of neservoir, rate of silting , factors affecting silting ,			
surface 13 Concept of hydrology, Hydrologic cycle, Definition of rain fall ,rainfall intensity 10 12 1.4 Rain Gauge-Symons rain gauge, automatic rain gauge, its construction and functioning average rainfall, methods of calculating average rainfall. 10 12 1.5 Runoff, Factors affecting Run off, Computation of run off Using Inglis formula, Stranges and Binnie's tables. 1.6 Concept of Maximum Flood Discharge (MFD), Computation of Maximum Flood Discharge by Physical indication of past floods and by flood discharge formulae-Inglis and Dicken;s formula. Simple numerical problems. 1.7 Yield and Dependable yield of a catchment, determination of dependable yield. 1.7 Yield and Dependable yield of a catchment, determination of a command area. > Calculate reservoir capacity to meet the crop water demand of a command area. > Calculate reservoir capacity to meet the crop water demand of a command area. > Calculate reservoir capacity to meet the crop water demand of a command area. > Calculate reservoir capacity to meet the crop water demand of a command area. > Calculate reservoir capacity to meet the crop water demand of a command area. > Calculate reservoir capacity to meet the crop water demand of a command area. > Calculate reservoir capacity to meet the crop water demand of a command area. > Calculate reservoir capacity to meet the crop water demand of a command area. > Calculate reservoir capacity to meet the crop water demand of a command area. > Calculate reservoir capacity to meet the crop water demand of a command area. > Calculate reservoir capacity to meet the crop water demand of a command area. > Calculat			
surface 13 Concept of hydrology, Hydrologic cycle, Definition of rain fall ,rainfall intensity 10 12 1.4 Rain Gauge-Symons rain gauge, automatic rain gauge, its construction and functioning average rainfall, methods of calculating average rainfall. 10 12 1.5 Runoff, Factors affecting Run off, Computation of run off Using Inglis formula, Stranges and Binnie's tables. 1.6 Concept of Maximum Flood Discharge (MFD), Computation of Maximum Flood Discharge by Physical indication of past floods and by flood discharge formulae-Inglis and Dicken;s formula. Simple numerical problems. 1.7 Yield and Dependable yield of a catchment, determination of dependable yield. 1.7 Yield and Dependable yield of a catchment, determination of a command area. > Calculate reservoir capacity to meet the crop water demand of a command area. > Calculate reservoir capacity to meet the crop water demand of a command area. > Calculate reservoir capacity to meet the crop water demand of a command area. > Calculate reservoir capacity to meet the crop water demand of a command area. > Calculate reservoir capacity to meet the crop water demand of a command area. > Calculate reservoir capacity to meet the crop water demand of a command area. > Calculate reservoir capacity to meet the crop water demand of a command area. > Calculate reservoir capacity to meet the crop water demand of a command area. > Calculate reservoir capacity to meet the crop water demand of a command area. > Calculate reservoir capacity to meet the crop water demand of a command area. > Calculate reservoir capacity to meet the crop water demand of a command area. > Calculat	1.2 Advantages and ill effects of irrigation, methods of irrigation-such as		
1.3 Concept of hydrology, Hydrologic cycle, Definition of rain fall ,rainfall intensity 10 12 1.4 Rain Gauge-Symons rain gauge, automatic rain gauge, its construction and functioning average rainfall, methods of calculating average rainfall. 10 12 1.5 Runoff, Factors affecting Run off, Computation of run off Using Inglis formula, Stranges and Binnie's tables. 1.6 Concept of Maximum Flood Discharge (MFD), Computation of Maximum Flood Discharge by Physical indication of past floods and by flood discharge formulae-Inglis and Dicken;s formula. Simple numerical problems. 11 1.7 Yield and Dependable yield of a catchment, determination of dependable yield. 20 20 7 Diel 2. Water Requirement of Crops And Reservoir Planning: 20 21 Specific Objectives: > Estimate crop water requirement of a command area. 20 21 8 Enlist data required to be collected for the planning of a reservoir. > Fix control levels of a reservoir. 12 18 0 0 0 0 0 9 Enlist data requirement and capacity of canal. Modified Penman method. Assessment of irrigation water. 12 18 12 18 12 18 14 24 24			
intensity 10 12 1.4 Rain Gauge-Symons rain gauge, automatic rain gauge, its construction and functioning average rainfall, methods of calculating average rainfall. 1.5 1.5 Runoff, Factors affecting Run off, Computation of run off Using Inglis formula, Stranges and Binnie's tables. 1.6 Concept of Maximum Flood Discharge (MFD), Computation of Maximum Flood Discharge by Physical indication of past floods and by flood discharge formulae-Inglis and Dicken;s formula. Simple numerical problems. 1.7 Yield and Dependable yield of a catchment, determination of dependable yield. Topic 2. Water Requirement of Crops And Reservoir Planning: Specific Objectives: Estimate crop water requirement of a command area. Calculate reservoir capacity to meet the crop water demand of a command area. Enlist data required to be collected for the planning of a reservoir. Fix control levels of a reservoir. Maharashtra. Definition of terms – Crop period, base period, Duty, Delta, CCA, GCA, intensity of irrigation, factors affecting duty, relation between duty, delta and base period. Problems on water requirement and capacity of canal. Modified Penman method .Assessment of irrigation vater. Survey for irrigation project, data collection for irrigation project. area capacity curve, Silting of reservoir, rate of silting , factors affecting silting , Fixing Control levels and respective storage in reservoir. Simple numerical problems on Fixing Control levels. Topic 3. Dams And Spillways Specific Objectives: Classify dams. Describe construction an		10	
1.4 Rain Gauge-Symons rain gauge, automatic rain gauge, its construction and functioning average rainfall, methods of calculating average rainfall. 1.5 Runoff, Factors affecting Run off, Computation of run off Using Inglis formula, Stranges and Binnie's tables. 1.5 Concept of Maximum Flood Discharge (MFD), Computation of Maximum Flood Discharge by Physical indication of past floods and by flood discharge formulae-Inglis and Dicken;s formula. Simple numerical problems. 1.7 Yield and Dependable yield of a catchment, determination of dependable yield. Topic 2. Water Requirement of Crops And Reservoir Planning: Specific Objectives: Estimate crop water requirement of a command area. Calculate reservoir capacity to meet the crop water demand of a command area. Enlist data required to be collected for the planning of a reservoir. Fix control levels of a reservoir. Fix control levels of a reservoir. Cropping seasons in Maharashtra. Definition of terms – Crop period, base period, Duty, Delta, CCA, GCA, intensity of irrigation, factors affecting duty, relation between duty, delta and base period. Problems on water requirement and capacity of canal. Modified Penman method .Assessment of irrigation water. 12 2.2		10	12
and functioning average rainfall, methods of calculating average rainfall. 1.5 Runoff, Factors affecting Run off, Computation of run off Using Inglis formula, Stranges and Binnie's tables. 1.6 Concept of Maximum Flood Discharge (MFD), Computation of Maximum Flood Discharge by Physical indication of past floods and by flood discharge formulae-Inglis and Dicken;s formula. Simple numerical problems. 1.7 Yield and Dependable yield of a catchment, determination of dependable yield. Topic 2. Water Requirement of Crops And Reservoir Planning: Specific Objectives: > Estimate crop water requirement of a command area. > Calculate reservoir capacity to meet the crop water demand of a command area. > Calculate reservoir capacity to meet the crop water demand of a command area. > Enlist data required to be collected for the planning of a reservoir. > Fix control levels of a reservoir. (08) • Cropping seasons in Maharashtra. Definition of terms – Crop period, base period, Duty, Delta, CCA, GCA, intensity of irrigation, factors affecting duty, relation between duty, delta and base period. • Problems on water requirement and capacity of canal. Modified Penman method .Assessment of irrigation water. 2.2 	•		
 1.5 Runoff, Factors affecting Run off, Computation of run off Using Inglis formula, Stranges and Binnie's tables. 1.6 Concept of Maximum Flood Discharge (MFD), Computation of Maximum Flood Discharge by Physical indication of past floods and by flood discharge formulae-Inglis and Dicken;s formula. Simple numerical problems. 1.7 Yield and Dependable yield of a catchment, determination of dependable yield. Topic 2. Water Requirement of Crops And Reservoir Planning: Specific Objectives: Estimate crop water requirement of a command area. Calculate reservoir capacity to meet the crop water demand of a command area. Enlist data required to be collected for the planning of a reservoir. Fix control levels of a reservoir. Cropping seasons in Maharashtra. Definition of terms – Crop period, base period, Duty, Delta, CCA, GCA, intensity of irrigation, factors affecting duty , relation between duty, delta and base period. Problems on water requirement and capacity of canal. Modified Penman method .Assessment of irrigation project. area capacity curve, Silting of reservoir, rate of silting , factors affecting silting . Fixing Control levels and respective storage in reservoir. Simple numerical problems on Fixing Control levels. Topic 3. Dams And Spillways Specific Objectives: Classify dams. Describe construction and operation of Earthen and Gravity Dam. List various repairs and maintenance works for an earthen dam. 			
formula, Stranges and Binnie's tables. 1.6 Concept of Maximum Flood Discharge (MFD), Computation of Maximum Flood Discharge by Physical indication of past floods and by flood discharge formulae-Inglis and Dicken;s formula. Simple numerical problems. 1.7 Yield and Dependable yield of a catchment, determination of dependable yield. Topic 2. Water Requirement of Crops And Reservoir Planning: Specific Objectives: > Estimate crop water requirement of a command area. > Calculate reservoir capacity to meet the crop water demand of a command area. > Enlist data required to be collected for the planning of a reservoir. > Fix control levels of a reservoir. (08) • Cropping seasons in Maharashtra. Definition of terms – Crop period, base period, Duty, Delta, CCA, GCA, intensity of irrigation, factors affecting duty, relation between duty, delta and base period. • Problems on water requirement and capacity of canal. Modified Penman method .Assessment of irrigation water. 2.1 (10) • Survey for irrigation project, data collection for irrigation project. area capacity curve, • Silting of reservoir, rate of silting , factors affecting silting . • Fixing Control levels and respective storage in reservoir. Simple numerical problems on Fixing Control levels. Topic 3. Dams And Spillways Specific Objectives: > Classify dams. <td></td> <td></td> <td></td>			
 1.6 Concept of Maximum Flood Discharge (MFD), Computation of Maximum Flood Discharge by Physical indication of past floods and by flood discharge formulae-Inglis and Dicken;s formula. Simple numerical problems. 1.7 Yield and Dependable yield of a catchment, determination of dependable yield. Topic 2. Water Requirement of Crops And Reservoir Planning: Specific Objectives: Estimate crop water requirement of a command area. Calculate reservoir capacity to meet the crop water demand of a command area. Enlist data required to be collected for the planning of a reservoir. Fix control levels of a reservoir. Cropping seasons in Maharashtra. Definition of terms – Crop period, base period, Duty, Delta, CCA, GCA, intensity of irrigation, factors affecting duty , relation between duty, delta and base period. Problems on water requirement and capacity of canal. Modified Penman method. Assessment of irrigation project. area capacity curve, Silting of reservoir, rate of silting , factors affecting silting , Fixing Control levels and respective storage in reservoir. Simple numerical problems on Fixing Control levels. Topic 3. Dams And Spillways Specific Objectives: Classify dams. Describe construction and operation of Earthen and Gravity Dam. List various repairs and maintenance works for an earthen dam. 	• • •		
Maximum Flood Discharge by Physical indication of past floods and by flood discharge formulae-Inglis and Dicken;s formula. Simple numerical problems. 1.7 1.7 Yield and Dependable yield of a catchment, determination of dependable yield. 1.7 Topic 2. Water Requirement of Crops And Reservoir Planning: Specific Objectives: > Estimate crop water requirement of a command area. > Calculate reservoir capacity to meet the crop water demand of a command area. > Enlist data required to be collected for the planning of a reservoir. > Fix control levels of a reservoir. 12 1.7 Yield and Dependable yield of a catchment, determination of dependable yield. 12 18 Calculate reservoir capacity to meet the crop water demand of a command area. > Enlist data required to be collected for the planning of a reservoir. > Fix control levels of a reservoir. (08) 12 18 Oropping seasons in Maharashtra. Definition of terms – Crop period, base period, Duty, Delta, CCA, GCA, intensity of irrigation, factors affecting duty , relation between duty, delta and base period. • Problems on water requirement and capacity of canal. Modified Penman method .Assessment of irrigation project. area capacity curve, • Silting of reservoir, rate of silting , factors affecting silting , • Fixing Control levels and respective storage in reservoir. Simple numerical problems on Fixing Control levels. 14 Topic 3. Dams And Spillways Specific Objectives: > Classify dams. > Describe coperation of			
flood discharge formulae-Inglis and Dicken;s formula. Simple numerical problems. 1.7 Yield and Dependable yield of a catchment, determination of dependable yield. 1.7 Yield and Dependable yield of a catchment, determination of dependable yield. 7 Topic 2. Water Requirement of Crops And Reservoir Planning: Specific Objectives: > Estimate crop water requirement of a command area. > Calculate reservoir capacity to meet the crop water demand of a command area. > Enlist data required to be collected for the planning of a reservoir. > Fix control levels of a reservoir. (08) • Cropping seasons in Maharashtra. Definition of terms - Crop period, base period, Duty, Delta, CCA, GCA, intensity of irrigation, factors affecting duty , relation between duty, delta and base period. • Problems on water requirement and capacity of canal. Modified Penman method .Assessment of irrigation water. 2.2			
problems. 1.7 Yield and Dependable yield of a catchment, determination of dependable yield. Topic 2. Water Requirement of Crops And Reservoir Planning: Specific Objectives: > Estimate crop water requirement of a command area. > Calculate reservoir capacity to meet the crop water demand of a command area. > Enlist data required to be collected for the planning of a reservoir. > Fix control levels of a reservoir. 2.1 (08) • Cropping seasons in Maharashtra. Definition of terms – Crop period, base period, Duty, Delta, CCA, GCA, intensity of irrigation, factors affecting duty , relation between duty, delta and base period. • Problems on water requirement and capacity of canal. Modified Penman method .Assessment of irrigation water. 2.2			
 1.7 Yield and Dependable yield of a catchment, determination of dependable yield. Topic 2. Water Requirement of Crops And Reservoir Planning: Specific Objectives: Estimate crop water requirement of a command area. Calculate reservoir capacity to meet the crop water demand of a command area. Enlist data required to be collected for the planning of a reservoir. Fix control levels of a reservoir. (08) Cropping seasons in Maharashtra. Definition of terms - Crop period, base period, Duty, Delta, CCA, GCA, intensity of irrigation, factors affecting duty , relation between duty, delta and base period. Problems on water requirement and capacity of canal. Modified Penman method .Assessment of irrigation water. 2.2			
yield.Topic 2. Water Requirement of Crops And Reservoir Planning: Specific Objectives: 	*		
Topic 2. Water Requirement of Crops And Reservoir Planning: Specific Objectives: > Estimate crop water requirement of a command area. > Calculate reservoir capacity to meet the crop water demand of a command area. > Enlist data required to be collected for the planning of a reservoir. > Fix control levels of a reservoir. (08) • Cropping seasons in Maharashtra. Definition of terms – Crop period, base period, Duty, Delta, CCA, GCA, intensity of irrigation, factors affecting duty , relation between duty, delta and base period. • Problems on water requirement and capacity of canal. Modified Penman method .Assessment of irrigation water. 2.2			
 Specific Objectives: Estimate crop water requirement of a command area. Calculate reservoir capacity to meet the crop water demand of a command area. Enlist data required to be collected for the planning of a reservoir. Fix control levels of a reservoir. Cropping seasons in Maharashtra. Definition of terms – Crop period, base period, Duty, Delta, CCA, GCA, intensity of irrigation, factors affecting duty , relation between duty, delta and base period. Problems on water requirement and capacity of canal. Modified Penman method .Assessment of irrigation water. 2.2			
 Estimate crop water requirement of a command area. Calculate reservoir capacity to meet the crop water demand of a command area. Enlist data required to be collected for the planning of a reservoir. Fix control levels of a reservoir. (08) Cropping seasons in Maharashtra. Definition of terms – Crop period, base period, Duty, Delta, CCA, GCA, intensity of irrigation, factors affecting duty, relation between duty, delta and base period. Problems on water requirement and capacity of canal. Modified Penman method .Assessment of irrigation water. 2.2			
 Calculate reservoir capacity to meet the crop water demand of a command area. Enlist data required to be collected for the planning of a reservoir. Fix control levels of a reservoir. (08) Cropping seasons in Maharashtra. Definition of terms – Crop period, base period, Duty, Delta, CCA, GCA, intensity of irrigation, factors affecting duty , relation between duty, delta and base period. Problems on water requirement and capacity of canal. Modified Penman method .Assessment of irrigation water. Survey for irrigation project, data collection for irrigation project. area capacity curve, Silting of reservoir, rate of silting , factors affecting silting , Fixing Control levels and respective storage in reservoir. Simple numerical problems on Fixing Control levels. Topic 3. Dams And Spillways Specific Objectives: Classify dams. Describe construction and operation of Earthen and Gravity Dam. List various repairs and maintenance works for an earthen dam. 			
 command area. Enlist data required to be collected for the planning of a reservoir. Fix control levels of a reservoir. (08) Cropping seasons in Maharashtra. Definition of terms – Crop period, base period, Duty, Delta, CCA, GCA, intensity of irrigation, factors affecting duty , relation between duty, delta and base period. Problems on water requirement and capacity of canal. Modified Penman method .Assessment of irrigation water. 2.2			
 Enlist data required to be collected for the planning of a reservoir. Fix control levels of a reservoir. 2.1 (08) Cropping seasons in Maharashtra. Definition of terms – Crop period, base period, Duty, Delta, CCA, GCA, intensity of irrigation, factors affecting duty , relation between duty, delta and base period. Problems on water requirement and capacity of canal. Modified Penman method .Assessment of irrigation water. 2.2			
 Fix control levels of a reservoir. 2.1 (08) Cropping seasons in Maharashtra. Definition of terms – Crop period, base period, Duty, Delta, CCA, GCA, intensity of irrigation, factors affecting duty , relation between duty, delta and base period. Problems on water requirement and capacity of canal. Modified Penman method .Assessment of irrigation water. 2.2			
 2.1			
 Cropping seasons in Maharashtra. Definition of terms – Crop period, base period, Duty, Delta, CCA, GCA, intensity of irrigation, factors affecting duty, relation between duty, delta and base period. Problems on water requirement and capacity of canal. Modified Penman method .Assessment of irrigation water. 2.2			
Definition of terms – Crop period, base period, Duty, Delta, CCA, GCA, intensity of irrigation, factors affecting duty , relation between duty, delta and base period.1218• Problems on water requirement and capacity of canal. Modified Penman method .Assessment of irrigation water.101218• Survey for irrigation project, data collection for irrigation project. area capacity curve,10)101218• Fixing Control levels and respective storage in reservoir. Simple numerical problems on Fixing Control levels.10121424• Classify dams. • Describe construction and operation of Earthen and Gravity Dam. • List various repairs and maintenance works for an earthen dam.1424			
GCA, intensity of irrigation, factors affecting duty , relation 12 18 GCA, intensity of irrigation, factors affecting duty , relation 12 18 embedder Problems on water requirement and capacity of canal. Modified Penman method .Assessment of irrigation water. 10 Survey for irrigation project, data collection for irrigation project. area capacity curve, (10) 10 Silting of reservoir, rate of silting , factors affecting silting , Fixing Control levels and respective storage in reservoir. Simple numerical problems on Fixing Control levels. 14 Topic 3. Dams And Spillways Specific Objectives: 14 24 Classify dams. Describe construction and operation of Earthen and Gravity Dam. 14 24			
 CA, intensity of irrigation, factors affecting duty , relation between duty, delta and base period. Problems on water requirement and capacity of canal. Modified Penman method .Assessment of irrigation water. 2.2		12	18
 Problems on water requirement and capacity of canal. Modified Penman method .Assessment of irrigation water. 2.2		12	10
 Penman method .Assessment of irrigation water. 2.2			
 2.2			
 Survey for irrigation project, data collection for irrigation project. area capacity curve, Silting of reservoir, rate of silting , factors affecting silting , Fixing Control levels and respective storage in reservoir. Simple numerical problems on Fixing Control levels. Topic 3. Dams And Spillways Specific Objectives: Classify dams. Describe construction and operation of Earthen and Gravity Dam. Mainteend of spillway and gates. List various repairs and maintenance works for an earthen dam. 	•		
 capacity curve, Silting of reservoir, rate of silting , factors affecting silting , Fixing Control levels and respective storage in reservoir. Simple numerical problems on Fixing Control levels. Topic 3. Dams And Spillways Specific Objectives: Classify dams. Describe construction and operation of Earthen and Gravity Dam. 14 24 Describe operation of spillway and gates. List various repairs and maintenance works for an earthen dam. 			
 Silting of reservoir, rate of silting , factors affecting silting , Fixing Control levels and respective storage in reservoir. Simple numerical problems on Fixing Control levels. Topic 3. Dams And Spillways Specific Objectives: Classify dams. Describe construction and operation of Earthen and Gravity Dam. Main Main Maintenance works for an earthen dam. 	• Survey for irrigation project, data collection for irrigation project. area		
 Fixing Control levels and respective storage in reservoir. Simple numerical problems on Fixing Control levels. Topic 3. Dams And Spillways Specific Objectives: Classify dams. Describe construction and operation of Earthen and Gravity Dam. 14 24 Describe operation of spillway and gates. List various repairs and maintenance works for an earthen dam. 	capacity curve,		
 Fixing Control levels and respective storage in reservoir. Simple numerical problems on Fixing Control levels. Topic 3. Dams And Spillways Specific Objectives: Classify dams. Describe construction and operation of Earthen and Gravity Dam. 14 24 Describe operation of spillway and gates. List various repairs and maintenance works for an earthen dam. 	• Silting of reservoir, rate of silting, factors affecting silting,		
numerical problems on Fixing Control levels. Topic 3. Dams And Spillways Specific Objectives: Classify dams. Describe construction and operation of Earthen and Gravity Dam. 14 24 Describe operation of spillway and gates. List various repairs and maintenance works for an earthen dam. 	• • • •		
Topic 3. Dams And Spillways Specific Objectives:			
Specific Objectives: > > Classify dams. > > Describe construction and operation of Earthen and Gravity Dam. 14 > Describe operation of spillway and gates. 14 > List various repairs and maintenance works for an earthen dam. 14		1	
 Classify dams. Describe construction and operation of Earthen and Gravity Dam. Describe operation of spillway and gates. List various repairs and maintenance works for an earthen dam. 			
 Describe construction and operation of Earthen and Gravity Dam. Describe operation of spillway and gates. List various repairs and maintenance works for an earthen dam. 	• •		
 Describe operation of spillway and gates. List various repairs and maintenance works for an earthen dam. 	•	14	24
List various repairs and maintenance works for an earthen dam.	· · ·		
	3.1 (12)		

> Dam, Types of dams - Earthen dams and Gravity dams (masonry and		
concrete) Comparison of earthen and gravity dams with respect to		
foundation, seepage, construction and maintenance		
Earthen Dams -		
Components and their function, typical cross section seepage through		
embankment and foundation seepage control though embankment and		
foundation. Methods of constructions, types of failure of earthen dams and		
remedial measures.		
3.2 (12)		
 Gravity Dams Theoretical and practical profile, typical cross section, 		
drainage gallery, joint in gravity dam, high dam and low dam		
Spillways-Definition, function, location and components.		
Emergency and services, ogee spillway and bar type spillway, discharge		
over spillway. Energy dissipation Spillway with and with out gates,		
Gates-		
Radial and Vertical, procedure of maintenance and repairs of the gate (no		
numerical problems).	 	
Topic 4. Minor and Micro Irrigation		
Specific Objectives:		
Describe construction and operation of Bandhara irrigation and		
Percolation tanks.		
 Describe construction and operation of Micro/Lift Irrigation systems. 		
Distinguish Bandhara irrigation with Percolation tanks/ Micro	10	16
irrigation.	10	16
4.1 Bandhara, construction and working Advantages and disadvantages of		
bandhara irrigation layout and component parts, solid and open bandhara.		
4.2 Percolation Tanks – Need, selection of site, construction		
4.3 Lift irrigation scheme-Components and their functions , lay out		
4.4 Drip and Sprinkler Irrigation- Need, components, Layout, operation and Maintenance.		
Topic 5. Diversion Head Works		
Specific Objectives		
 Describe construction and operation of Weirs. Describe construction and operation of horroge 		
Describe construction and operation of barrage. 5.1 Wairs components parts types layout of diversion head works with its	08	12
5.1 Weirs – components parts, types, layout of diversion head works with its components and their function,		
5.2 Barrages – components and their function. Difference between weir and		
barrage		
Topic 6. Canals		
Specific Objectives		
 Classify canals 		
 Describe construction of canal. 		
 List various repairs and maintenance works for canals. 		
 Design a most economical section for the designed discharge. 		
6.1 (10)		
• CANALS – Classification of canals according to alignment and	10	18
position in the canal network. Cross section of canal in embankment		
and cutting, partial embankment and cutting, balancing depth. Design		
of most economical canal section.		
 Canal lining - Purpose, material used and its properties. 		
Advantages of canal lining		
6.2 (08)		
(00)	ــــــــــــــــــــــــــــــــــــــ	l

 Canal maintenance. Water logging- Causes, effects and Measures. Total	64	100
 CD works- Aqueduct , siphon aqueduct, super passage, level crossing Canal regulators- Head regulator, Cross regulator, Escape, Falls and Oulets. 		

Learning Resources:

1. Book:

Sr. No	Author	Title	Publisher
1	S. K. Garg	Irrigation and Hydraulic Structure	Khanna Publisher, New Delhi
2	Dr. B.C.Punmia and Dr. B.B. Pande	Irrigation Engineering and Water Power Engineering	Standard Publisher
3	N.N.Basak	Irrigation Engineering	Tata Mcgraw Hill
4	J.G.Dahigaonkar	Text Book of Irrigation Engineering	Wheeler
5	A.M.Maichael	Irrigation Theory and Practice	Dhanpatrai and sons

2. CDs, PPTs Etc.:

3. IS, BIS and International Codes:

- 1. IS: 4410-Part-V-1982-Canals
- 2. IS: 4410- Part-VI-1983-Reservoirs.
 - Part-VII-1968-Dams.

Part-XVII-1977-Water Requirement of Crops

3. IS: 5477-Part-II,III and IV -1969-71-Storage zones of reservoirs.

4. Websites:

- 1. www.damsinternational.com
- 2. www.dams.org
- 3. www.narmada.org
- 4. www.guj.nwrws.gujrat.gov.in
- 5. www.rajirrigation.gov.in
- 6. www.mahairrigation.gov.in

Course Name : Civil Engineering Group Course Code : CE/CR/CS/CV Semester : Fifth for CE/CR/CS and Sixth for CV Subject Title : Public Health Engineering Subject Code : 17503

Teaching and Examination Scheme:

Teac	hing Scl	neme		Examination Scheme				
TH	TU	PR	PAPER HRS	TH	PR	OR	TW	TOTAL
03		02	03	100	25#		25@	150

NOTE:

> Two tests each of 25 marks to be conducted as per the schedule given by MSBTE.

> Total of tests marks for all theory subjects are to be converted out of 50 and to be entered in mark sheet under the head Sessional Work (SW).

Rational:

Public Health Engineering is an integral part of life. It essentially comprises of our ambience, which gives us the zest and verve in all our activities. At present man is facing one of the most horrible ecological crises, the problem of pollution of his environment which sometimes in past was pure, virgin, undisturbed, uncontaminated and basically quite hospitable for him. To maintain better public health one must have safe quality of drinking water supply, effective methods for disposal of domestic and industrial waste and pollution free environment.

The detailed knowledge about various sources of water supply, quality parameters of public water purification and conveyance of water will be useful in planning suitable water supply scheme for town/city. Topics on domestic sewage, conveyance of sewage in sewers analysis and treatment of sewage will be useful for safe disposal of this waste.

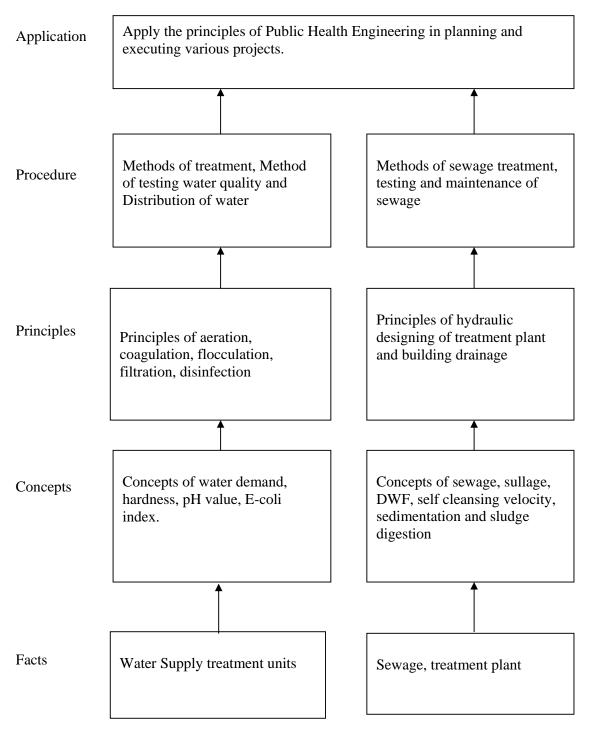
Emerging trends in sanitation and water supply will provide latest know to the students. Thus the subject will be helpful in bringing up general public health to desired safe level in respect of water supply and disposal of waste.

General Objectives:

The student will able to

- 1. Understand the terms involved in public water supply and domestic sewage.
- 2. Know different types of sources of water for public water supply.
- 3. Understand the methods for estimating.
- 4. Suggest the treatment required by knowing the quality of water.
- 5. Understand the hydraulic design of Units in treatment plant.
- 6. Understand different sewerage systems with their merits.
- 7. Analyze the quality of sewage and suggest suitable treatment of sewage.

Learning Structure:



Theory:

Topic and Contents	Hours	Marks
Topic 1] Public Water Supply		
Specific objectives :		
Draw layout of water supply scheme		
Calculate forecasted population		
Estimate quantity of water demand		
Understand working of water treatment units		
Know hydraulic design of water treatment units		
Describe functions and locations of different valves on pipes.		
Draw layouts of water distribution systems		
Draw hydraulic flow diagram of water treatment plant		
 1.1 Introduction and Quantity of water	04	
1.2 Sources and Quality of Water10	04	
Surface and Subsurface sources of water, Intake Structures		
Definition and types, Factors governing the location of an intake		48
structure, Types of intakes, Water conservation, Ground water recharging -		
Necessity Importance and advantages		
Need for analysis of water, Characteristics of water- Physical, Chemical		
and Biological, Testing of water for Total solids, hardness, chlorides,		
dissolved Oxygen, pH, Fluoride, Nitrogen and its compounds,		
Bacteriological tests, E coli, B coli index, MPN, Sampling of water, Water		
quality standards as per I.S.		
1.3Purification of Water18	08	
Screening- Types of screens, Aeration- objects and methods of aeration,		
Plain sedimentation, Sedimentation with coagulation, principles of		
coagulation, types of coagulants, Jar Test, process of coagulation, types		
of sedimentation tanks,		
Clariflocculator, Filtration-theory of filtration, classification of filters:		
slow sand filter, rapid sand filter, pressure filter, domestic filter, filter		
media, construction and working of slow sand filter and rapid sandfilter.		
Disinfection: Objects, methods of disinfection, Chlorination- Application		
of chlorine, forms of chlorination, types of chlorination practices, residual		
chlorine and its importance, orthotolidine test, Miscellaneous water		
Treatments (Water softening, Defluoridation techniques), Advanced		
Water Treatments (Electrolysis, Reverse Osmosis), Flow diagram of water		
treatment plants, Low cost water Treatments: Necessity and importance in		
rural areas, Prevention of pollution of bores and bore wells.		

w.c.i Academic 1 cai 2012-15	G Scher	
 1.4 Conveyance and Distribution of water10 Types of Pipes used for conveyance of water, choice of pipe material, Types of joints & Types of valves- their use, location and function on a pipeline. Methods of distribution of water- Gravity, pumping, and combined system Service reservoirs - functions and types , Layouts of distribution of water-Dead end system, grid iron system, circular system, radial system ; their suitability, advantages and disadvantages. Topic 2] Domestic Sewage 	06	
 State working of sanitary fitting and sewer appurtenances Draw sketches of sanitary fittings and sewer appurtenances Calculate the BOD and COD value of sewage Describe working of water treatment units Draw hydraulic flow diagram of sewage treatment plant 		
Contents: 2.1 Introduction and Building Sanitation18	10	
 Importance and necessity of sanitation, Necessity to treat domestic sewage, Recycling and Reuse of domestic waste Definitions - Sewage, sullage, types of sewage. Definitions of the terms related to Building Sanitation- Water pipe, Rain water pipe, Soil pipe, Sullage pipe, Vent pipe, Building Sanitary fittings-Water closet – Indian and European type, flushing cistern, wash basin, sinks, Urinals. Traps- types, qualities of good trap, Systems of plumbing - one pipe, two pipe, single stack, choice of system Principles regarding design of building drainage, layout plan for building sanitary fittings (drainage plan), inspection and junction chambers, their necessity, location, size and shape. Maintenance of sanitary units. 		48
2.2 Systems of Sewerage and Sewer Appurtenances12 Types of Sewers, Systems of Sewerage.Design of sewers, self cleansing velocity and non scouring velocityLaying, Testing and maintenance of sewers.	04	
Manholes and Drop Manhole-component parts, location, spacing, construction details, Sewer Inlets, Street Inlets.		
 2.3 Analysis and treatment of Sewage	10	

Topic 3] Plumbing Specific objectives :		
 Describe of water supply arrangement 		
• Describe rainwater and sewage collection system	02	04
Contents:	02	04
Line diagram with mountings/pipe specials/traps of water supply		
arrangement for residential and public building, Sanitary Plumbing,		
Layout, Rainwater and sewage collection systems, Rainwater harvesting		
Total	48	100

Practicals:

Skills to be developed

Intellectual Skills:

- 1. Understand and identify the different methods for testing of water
- 2. Understand and identify the different methods for analysis of sewage.
- 3. Interpret the test result

Motor Skills:

- 1. Observe various chemical and physical reactions
- 2. Handle instruments carefully
- 3. Observe the digital reading on display panel
- 4. Observe and record the reading

List of Practicals:

- 1. Determine the p^{H} of a given water and wastewater sample by using digital p^{H} meter.
- 2. Determine the turbidity of a given sample by using Jackson turbidity meter / Nephelometric turbidity meter.
- 3. Determine the residual chlorine of given water sample by using chloroscope (Orthotolidine test)
- 4. Determine suspended solids, dissolved solids and total solids in water sample/waste water sample.
- 5. Determine the dissolved oxygen in a given water and wastewater sample by using digital D.O. meter or titration method (winker method)
- 6. Understand the erecting procedure of steel structure. Understand professional structural drawing of a steel structure. Determine the optimum dose of coagulant (alum) in the given sample of raw water by jar test.
- 7. Determine the biochemical oxygen demand (BOD, at 20° c) of given sample of wastewater.
- 8. Determine the chemical oxygen demand (COD) of given wastewater sample by using COD reflux apparatus.
- 9. a) Demonstration of water purifier on the basis of its components and working, (Aqua guard).
 - b) Study softeners and contents of mineral water
- 10. a) Visit water treatment plant and write a report on it.
 - b) Visit sewage treatment plant and write a report on it.

Learning Resources:

1.	DOOKS:		
Sr. No.	Author	Title	Publisher
01	Environmental Engineering (Volume I & II)	SantoshGarg	Khanna Publishers,
02	Environmental Engineering	Kamla A. &KanthRao D. L.	Tata McGraw Hill,
03	Water Supply and Sanitary Engineering	Birdie G. S. Birdie J. S.	DhanpatRai& Sons
04	Plumbing - Design and Practice	Deolalikar S. G.	Tata McGraw Hill,
05	Industrial Water Treatment	M.N. Rao& R.L Datta	
06	Introduction to Environmental Engineering	Mackenzie Davis and David A Cornwell	Tata McGraw Hill Education Prvt. Ltd.,Delhi
07	Water Supply and Sanitary Engg	Rangwala	Charotar Publishing House Pvt. Ltd. Anand (Gujrat)

1. Books:

2. CDs, PPTs Etc.: Video CD on water treatment and sewage treatment, if available.

3. IS, BIS and International Codes:

- 1. IS 14543:2004 IS Code for Testing of Drinking Water
- 2. IS 8403 : 1977 Code of Practice disposal of Effluent from Septic Tank
- 3. Drinking water specification (IS 10500:1991)
- 4. BIS standard for effluent disposal printed in 1963, revised in 1968

4. Websites:

- 1. http://en.wikipedia.org/wiki/Bisleri
- 2. http://en.wikipedia.org/wiki/Aircraft_lavatory

Course Name : Civil Engineering Group Course Code : CE/CR/CS/CV Semester : Fifth for CE/CR/CS and Sixth for CV Subject Title : Concrete Technology Subject Code : 17504

Teaching and Examination Scheme:

Teac	hing Scl	neme		Examination Scheme				
TH	TU	PR	PAPER HRS	TH	PR	OR	TW	TOTAL
03		02	03	100			25@	125

NOTE:

- > Two tests each of 25 marks to be conducted as per the schedule given by MSBTE.
- Total of tests marks for all theory subjects are to be converted out of 50 and to be entered in mark sheet under the head Sessional Work (SW).

Rationale:

Plain or reinforced cement concrete is extensively used as a construction material in almost all types of Civil engineering structures like buildings, roads flyovers, dams, bridges and water tanks etc. With advanced construction techniques and use of locally available ingredients of concrete, concrete has become very popular construction material.

The contents on cement and aggregate will be useful in deciding contents and quality of concrete during preparation and placing of concrete in position. Topic on quality control of concrete will be useful in execution of various items of works where concreting is involved. Thus the total contents of the subject will be useful for ensuring the quality of concrete during design preparation, transporting and placing in position for various structures. It will also provide guidelines for effective supervision and quality control of concreting work. With good knowledge of concrete materials namely cement, aggregates, water and admixtures and concreting operation namely selection of materials, mixed design, mixing, placing, compacting and finishing, curing, one can obtain concrete of desired workability and required strength.

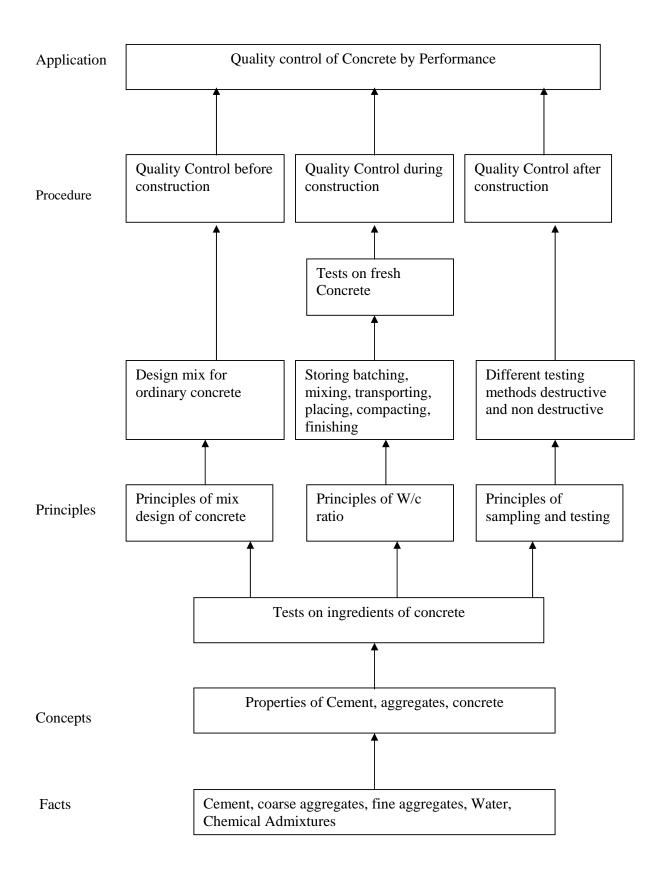
The content of this subject will enable a civil Engineering technician to acquire skills of carrying out various tests on concrete materials and concrete it self along with interpretation of test result.

General Objectives:

Student will be able to -

- 1. Ensure the quality of ingredients of concrete.
- 2. Design concrete mix.
- 3. Understand Techniques of quality control of concrete.

Learning Structure:



Theory:

Specific Objectives: > State physical properties and tests of cement. > State use of various types of cement. Contents: 1.1 Chemical Constituents of OPC and their effects on properties of OPC, Bogue's compounds and their properties, Hydration of cement. Physical properties of OPC-Fineness, setting, compressive strength and soundness. Different grades of OPC. 33, 43, and 53 with specifications of physical properties as per relevant IS codes. 06 12 Testing of OPC-Fineness, setting, compressive strength test, soundness test. Storage of cement and effect of storage on properties of cement. 06 12 1.2 Physical properties, I.S. Specifications and field application of following types of cement and effect of storage on properties of cement. 06 12 Topics 2: Aggregates Specific Objectives: > 10 20 Project Soft Op Aggregates in the Aggregates of concrete. 06 20 Contents: 04 Marks Requirement of Good Aggregate. Classification of Aggregate according to source, Size and Shape. 10 20 2.1: Properties of fine aggregates :	Topic and Contents	Hours	Marks
 State physical properties and tests of cement. State use of various types of cement. Contents: I.1 Chemical Constituents of OPC and their effects on properties of OPC, Bogue's compounds and their properties, represent the and soundness. Different grades of OPC - Fileness, setting, compressive strength and soundness. Different grades of OPC - filed tests and laboratory tests-fineness test, standard consistency test, setting time test, compressive strength and soundness test. Storage of cement and effect of storage on properties of cement. 1.2 Physical properties, I.S. Specifications and field application of following types of cement affect of storage on properties of cement. 1.2 Physical properties, I.S. Specifications and field application of following types of cement. 1.2 Physical properties, I.S. Specifications and field application of following types of cement. 1.2 Physical properties, I.S. Specifications and field application of following types of cement. 2.3 Eggregates Specific Objectives: > List and describe different properties of Aggregates. > Carry out various Tests on the Aggregates of concrete. Contents: 2.1:	Topic 1: Cement		
 > State use of various types of cement. Contents: 1.1 Chemical Constituents of OPC and their effects on properties of OPC, Bogue's compounds and their properties, Hydration of cement. Physical properties of OPC-Fineness, setting, compressive strength and soundness. Different grades of OPC. 33, 43, and 53 with specifications of physical properties as per relevant IS codes. Testing of OPC -field tests and laboratory tests-fineness test, standard consistency test, setting time test, compressive strength test, soundness test. Storage of cement and effect of storage on properties of cement. 1.2 Physical properties, I.S. Specifications and field application of following types of cement. * Rapid hardening cement, Low heat cement, Portland pozzolana cement, Sulphate resisting cement, Blast furnace slag cement, White cement. Topics 2: Aggregates Specific Objectives: List and describe different properties of Aggregates. Contents: List and describe different properties of Aggregate according to source, Size and Shape. 2.2: Properties of fine aggregates :	Specific Objectives:		
Contents: 1.1 Chemical Constituents of OPC and their effects on properties of OPC, Bogue's compounds and their properties, Hydration of cement. Physical properties of OPC-Fineness, setting, compressive strength and soundness. Different grades of OPC. 33, 43, and 53 with specifications of physical properties as per relevant IS codes. 06 12 Testing of OPC -field tests and laboratory tests-fineness test, standard consistency test, setting time test, compressive strength test, soundness test. Storage of cement and effect of storage on properties of cement. 06 12 1.2 Physical properties, I.S. Specifications and field application of following types of cement. Sulphate resisting cement, Blast furnace slag cement, White cement. 06 12 Topics 2: Aggregates Specific Objectives: > 21 10 20 Specific Objectives: > . .08 Marks 10 20 2.1: .04 Marks Requirement of Good Aggregate. Classification of Aggregate according to source, Size and Shape. 10 20 2.2: Properties of fine aggregates :	State physical properties and tests of cement.		
1.1 Chemical Constituents of OPC and their effects on properties of OPC, Bogue's compounds and their properties, Hydration of cement. Physical 06 1.2 properties of OPC - finct encess, setting, compressive strength and soundness. 06 12 Different grades of OPC - field tests and laboratory tests-fineness test, standard consistency test, setting time test, compressive strength test, soundness test. Storage of cement and effect of storage on properties of cement. 06 12 Topics 2: Aggregates Specific different properties of Aggregates. 06 12 Specific Objectives: > List and describe different properties of concrete. 06 10 Contents: 2.1:	State use of various types of cement.		
Bogue's compounds and their properties, Hydration of cement. Physical properties of OPC-Finencess, setting, compressive strength and soundness. 06 Different grades of OPC. 33, 43, and 53 with specifications of physical consistency test, setting time test, compressive strength test, soundness test. Storage of cement and effect of storage on properties of cement. 06 1.2 Physical properties, I.S. Specifications and field application of following types of cement :- Rapid hardening cement, Low heat cement, Portland pozzolana cement, Sulphate resisting cement, Blast furnace slag cement, White cement. 06 Topics 2: Aggregates Specific Objectives: > > List and describe different properties of Aggregates. > 21 Specific Objectives: > 04 Marks 06 2.1:	Contents:		
Specific Objectives: > List and describe different properties of Aggregates. > Carry out various Tests on the Aggregates of concrete. Contents:	 properties of OPC-Fineness, setting, compressive strength and soundness. Different grades of OPC. 33, 43, and 53 with specifications of physical properties as per relevant IS codes. Testing of OPC –field tests and laboratory tests-fineness test, standard consistency test, setting time test, compressive strength test, soundness test. Storage of cement and effect of storage on properties of cement. 1.2 Physical properties, I.S. Specifications and field application of following types of cement :- Rapid hardening cement, Low heat cement, Portland pozzolana cement, Sulphate resisting cement, Blast furnace slag cement, 	06	12
Specific Objectives: > List and describe different properties of Aggregates. > Carry out various Tests on the Aggregates of concrete. Contents:			
 List and describe different properties of Aggregates. Carry out various Tests on the Aggregates of concrete. Contents: 2.1:			
 Carry out various Tests on the Aggregates of concrete. Contents: 2.1:			
Contents: 04 Marks Requirement of Good Aggregate. Classification of Aggregate according to source, Size and Shape. 08 Marks 2.1:			
2.1:			
Requirement of Good Aggregate. Classification of Aggregate according to source, Size and Shape.102.2: Properties of fine aggregates :			
source, Size and Shape. 2.2: Properties of fine aggregates :			
 2.2: Properties of fine aggregates :			
Concept of size, specific gravity, bulk density, water Absorption and Bulking. Determination of fineness modulus and grading zone of Sand by sieve analysis, determination of silt content in sand and their specification as per IS 383. Determination of Bulking of sand. Concept of crushed Sand.10202.3 Properties of coarse aggregates: Concept of size, shape, surface texture, water absorption, soundness, specific gravity and bulk density Determination of fineness modulus of coarse aggregate by sieve analysis, grading of Coarse Aggregates. Determination of crushing value, impact value and abrasion value of coarse aggregate with specification.1020Topics 3: Concrete Specific Objectives: > Describe properties of concrete. Carry out various tests on concrete.10201224			
Absorption and Bulking. Determination of fineness modulus and grading zone of Sand by sieve analysis, determination of silt content in sand and their specification as per IS 383. Determination of Bulking of sand. Concept of crushed Sand.10202.3 Properties of coarse aggregates: Concept of size, shape, surface texture, water absorption, soundness, specific gravity and bulk density Determination of fineness modulus of coarse aggregate by sieve analysis, grading of Coarse Aggregates. Determination of crushing value, impact value and abrasion value of coarse 			
Determination of fineness modulus and grading zone of Sand by sieve analysis, determination of silt content in sand and their specification as per IS 383. Determination of Bulking of sand. Concept of crushed Sand.10202.3 Properties of coarse aggregates: Concept of size, shape, surface texture, water absorption, soundness, specific gravity and bulk density Determination of fineness modulus of coarse aggregate by sieve analysis, grading of Coarse Aggregates. Determination of crushing value, impact value and abrasion value of coarse aggregate with specification.1020Topics 3: Concrete Specific Objectives: > Describe properties of concrete. Carry out various tests on concrete.08 Marks Definition of concrete			
Determination of fineness modulus and grading zone of Sand by sieve analysis, determination of silt content in sand and their specification as per IS 383. Determination of Bulking of sand. Concept of crushed Sand. 2.3 Properties of coarse aggregates:		10	20
IS 383. Determination of Bulking of sand. Concept of crushed Sand. 2.3 Properties of coarse aggregates:		10	20
Determination of Bulking of sand. Concept of crushed Sand.2.3 Properties of coarse aggregates:	analysis, determination of silt content in sand and their specification as per		
 2.3 Properties of coarse aggregates:	IS 383.		
Concept of size, shape, surface texture, water absorption, soundness, specific gravity and bulk density Determination of fineness modulus of coarse aggregate by sieve analysis, grading of Coarse Aggregates. Determination of crushing value, impact value and abrasion value of coarse aggregate with specification. Topics 3: Concrete Specific Objectives: > Describe properties of concrete. > Carry out various tests on concrete. Contents: 3.1 Introduction to concrete	Determination of Bulking of sand. Concept of crushed Sand.		
Concept of size, shape, surface texture, water absorption, soundness, specific gravity and bulk density Determination of fineness modulus of coarse aggregate by sieve analysis, grading of Coarse Aggregates. Determination of crushing value, impact value and abrasion value of coarse aggregate with specification. Topics 3: Concrete Specific Objectives: > Describe properties of concrete. > Carry out various tests on concrete. Contents: 3.1 Introduction to concrete	2.3 Properties of coarse aggregates:		
Determination of fineness modulus of coarse aggregate by sieve analysis, grading of Coarse Aggregates. Determination of crushing value, impact value and abrasion value of coarse aggregate with specification. Topics 3: Concrete Specific Objectives: > Describe properties of concrete. > > Carry out various tests on concrete. 08 Marks Definition of concrete, necessity of supervision for concreting operation, different grades of concrete (ordinary Concrete, standard concrete and high strength concrete as per provisions of IS 456- 2000. 12			
grading of Coarse Aggregates. Determination of crushing value, impact value and abrasion value of coarse aggregate with specification.Topics 3: Concrete Specific Objectives: > Describe properties of concrete. > Carry out various tests on concrete.> Carry out various tests on concrete. Source tests241212241212241224	specific gravity and bulk density		
Determination of crushing value, impact value and abrasion value of coarse aggregate with specification. Image: Coarse aggregate with specification. Topics 3: Concrete Specific Objectives: Image: Coarse aggregate with specification. > Describe properties of concrete. Image: Coarse aggregate with specification. Image: Coarse aggregate with specification. > Describe properties of concrete. Image: Coarse aggregate with specification. Image: Coarse aggregate with specification. > Describe properties of concrete. Image: Coarse aggregate with specification. Image: Coarse aggregate with specification. 3.1 Introduction to concrete	Determination of fineness modulus of coarse aggregate by sieve analysis,		
Determination of crushing value, impact value and abrasion value of coarse aggregate with specification. Image: Coarse aggregate with specification. Topics 3: Concrete Specific Objectives: Image: Coarse aggregate with specification. > Describe properties of concrete. Image: Coarse aggregate with specification. Image: Coarse aggregate with specification. > Describe properties of concrete. Image: Coarse aggregate with specification. Image: Coarse aggregate with specification. > Describe properties of concrete. Image: Coarse aggregate with specification. Image: Coarse aggregate with specification. 3.1 Introduction to concrete			
aggregate with specification.Topics 3: ConcreteSpecific Objectives:> Describe properties of concrete.> Carry out various tests on concrete.Contents:3.1 Introduction to concrete			
Topics 3: Concrete Specific Objectives:	- ·		
 Specific Objectives: > Describe properties of concrete. > Carry out various tests on concrete. Contents: 3.1 Introduction to concrete			
 Describe properties of concrete. Carry out various tests on concrete. Contents: Introduction to concrete	•		
 Carry out various tests on concrete. Contents: Introduction to concrete			
Contents:123.1 Introduction to concrete			
3.1 Introduction to concrete	Contents:	10	~
Definition of concrete, necessity of supervision for concreting operation, different grades of concrete (ordinary Concrete, standard concrete and high strength concrete as per provisions of IS 456- 2000.		12	24
different grades of concrete (ordinary Concrete, standard concrete and high strength concrete as per provisions of IS 456- 2000.			
strength concrete as per provisions of IS 456- 2000.			
Water cement ratio: - Definition of w/c ratio Dutt Abraham w/c law	Water cement ratio:- Definition of w/c ratio, Duff Abraham w/c law,		

significance of w/c ratio, selection of w/c ratio for different grades of		
concrete prepared from different grades of OPC as per graphs specified in		
IS 10262 -1982, maximum w/c ratio for different grades of concrete for		
different exposure conditions.		
3.2 Properties of fresh and Hardened concrete08 Marks		
Definition of workability, factors affecting workability of Concrete.		
Determination of workability of concrete by slump cone test, compaction		
factor test. Range values of workability requirement for different types of		
concrete works. Segregation, bleeding.		
Definition of compressive strength, durability and Impermeability of		
concrete. Factor affecting compressive strength, durability and		
Impermeability of concrete.		
3.3 Concrete Mix Design and Testing of Concrete08 Marks		
Objectives of mix design, list of different method of mix design, study of		
mix design procedure by I.S. method as per I.S. 10262-1982 (Only		
procedural steps)		
Testing of concrete:-Significance of testing, determination of compressive		
strength of concrete cubes at different ages, interpretation and co-relation of		
test results		
Non- destructive testing of concrete:- Importance of NDT, methods of NDT		
- rebound hammer test and ultrasonic pulse velocity test, working principle		
of rebound hammer and factor affecting the rebound index, specification for		
deciding the quality of concrete by Ultrasonic pulse velocity as per I.S.		
13311 (part 1 and 2).		
Determination of compressive strength of concrete by rebound hammer test		
as per I.S. 13311, determination of Quality of concrete by ultrasonic pulse		
velocity test.		
Topics 4: Quality Control of Concrete		
Specific Objectives:		
Describe various concrete operations.		
Contents:		
4.1: Concreting Operation16 Marks		
Batching- Definition and Types of Batching.		
Mixing- Types of Mixing and Types of mixers.		
Form work : Form work for concreting, different types of form works		
for members like beams, slabs, Columns, materials used for form work,		
requirement of good form work. Stripping time for removal of form works		
per IS 456-2000 provision for different structural members.		
Transportation : Modes of transportation of concrete, precautions to be		
taken during transportation.	12	24
Placing: placing of concrete in form work, precautions to be taken while		
placing of concrete.		
Compaction of concrete : methods of compaction, care to be taken during		
compaction.		
Finishing of concrete : purpose of finishing, types of Finishing.		
Curing of concrete : definition of curing, necessity of curing, different		
methods of curing and their application		
4.2: Waterproofing and Joints of concrete:		
Waterproofing: Importance and need of waterproofing, methods of		
Waterproofing. Importance and need of waterproofing, methods of Waterproofing and materials used for waterproofing.		
Joints in concrete construction : Types of joints, joining old and new concrete, methods of joining, Materials used for filling joints.		
annarata mathada at jaining Matamala maad tor tilling jainta		

Topics 5: Chemical Admixture in concrete, Special Concrete and, Extreme weather concreting		
Specific Objectives:State the uses of admixture in concrete.		
 > Describe special concrete. 		
Contents:		
 5.1: Chemical admixture in concrete:	08	20
Properties, Advantages and Limitation of the following types of Special concrete:		
Ready mix Concrete, Fiber Reinforced Concrete, High performance Concrete, Self compacting concrete, Light weight concrete.		
5.3: Extreme weather concreting:		
Effect of cold weather and hot weather on Concrete, precautions to be		
taken while concreting in hot and cold Weather condition. Total	48	100

Practicals: Skills to be developed:

Intellectual Skills:

- 1. Analyze the given data
- 2. Select proper method for analysis
- 3. Interpret the results

Motor Skills:

- 1. Measure the quantities accurately
- 2. Handle instruments properly

Term work shall consist of

List of Practicals:

- 1. Determine fineness of cement preferably by Blaine's air permeability apparatus Or by sieving.
- 2. Determine standard consistency, initial and final setting times of OPC.
- 3. Determine compressive strength of ordinary Portland cement.
- 4. Determine silt content in sand by volume and bulking of sand.
- 5. Determine bulk density and water absorption of fine and coarse aggregates.
- 6. Determine Fineness modulus of fine and coarse aggregate by sieve analysis.
- 7. Determine aggregate impact value.
- 8. Determine aggregate abrasion value.

Mini Project:

Determination of design mix proportion by mass for M 20 grade of concrete using I.S. Method for given data (such as grading zone of sand, proportion of 20 mm and 12.5 mm metals, specific gravities of cement, sand and aggregate, water absorption of sand and aggregate, compacting factor and exposure condition).

Learning Resources:

1. Books:

Sr. No.	Author	Title	Publisher
1	M. S. Shetty	Concrete Technology	S. Chand Publication
2	M. L. Gambhir	Concrete Technology	Tata Mc-Graw. Hill Publishing Co. Ltd. New Delhi
3	A. M. Neville and J. J. Brooks	Concrete Technology	Pearson Education Pvt. Ltd. New Delhi
4	A.R. Santhakumar	Concrete Technology	Oxford University Press.
5	A. M. Neville	Properties of Concrete	Pearson Education Pvt. Ltd. New Delhi

2. CDs, PPTs Etc.:

CD or PPT of above experiments developed by NITTTR and NPTEL (if available) shall be shown to the students on T. V. / L.C.D. projector prior to the conductance of above experiments.

3. IS, BIS and International Codes:

1. I.S.4031- (Part 1 to Part 6) Indian standard method of physical tests for hydraulic

Cement, BIS, New Delhi.

I.S. 4031 (Part 1) - 1996 Part 1 - Determination of fineness by dry sieving.

I.S. 4031 (Part 2) - 1999 Part 2 - Determination of fineness by air permeability Method.

I.S. 4031 (part 3) - 1988 (reaffirmed 2000) Part 3- Determination of soundness

I.S. 4031 (part 4) - 1988 (reaffirmed 1995)

Part 4 - Determination of consistency of standard cement paste.

I.S.4031 (part 5) - 1988, (reaffirmed 2000) Part 5 - Determination of initial and final setting times

I.S: 4031 (part 6) - 1988, (reaffirmed 2000) Part 6 - Determination of Compressive strength of hydraulic cement other than masonry cement

 I.S: 2386 (part i to part vi) – 1963 Indian standard methods of test for aggregate for Concrete. BIS, New Delhi.

Part i - Particle size and shape. (Reaffirmed 1997)

Part ii - Estimation of deleterious materials and organic impurities. (Reaffirmed 2002)

Part iii - Specific gravity, density, voids, absorption and bulking. (Reaffirmed 1997)

Part iv - Mechanical properties (reaffirmed 1997)

Part v - Soundness. (Reaffirmed 1997)

Part vi - Measuring mortar making properties of fine aggregate. (Reaffirmed 2002)

- 3. I.S: 383 1970 Indian standard specification for coarse and fine aggregates from Natural sources for concrete. B.I.S., New Delhi.
- 4. I.S: 1911 1959 (reaffirmed) Indian Standard methods of sampling and analysis of concrete), B.I.S., New Delhi.
- 5. I.S: 456 2000 Indian standard, plain and reinforced concrete code of practice. (fourth revision), B.I.S., New Delhi.
- 6. I.S: 516 1959 Indian standard methods of tests for strength of concrete (xii reprint December 1987), B.I.S., New Delhi.
- 7. I.S.: 8112-1989 Indian standard 43 grade ordinary portland cement Specification
- 8. I.S: 12269 1987 (reaffirmed 1999) Indian standard specification for 53 grade O.P.C..
- 9. I.S: 9103 1999 Indian standard concrete admixtures specification
- 10. I.S.: 455- 1989 (reaffirmed 1995) Indian standard Portland slag cement specification
- 11. I.S.: 1489 (part 1) 1991 Portland Pozzolana Cement specification part 1 fly ash based
- 12. I.S.: 7861 (part 1) 1975 (reaffirmed 1997) Indian standard of practice forextreme weather concreting part 1 recommended practice for hot weather concreting
- 13. I.S.: 7861 (part 2) 1981 (reaffirmed 1997) Indian standard of practice
- For extreme weather concreting part 2 recommended practice for cold weather concreting
- I.S : 8041 1990 Indian standard rapid hardening Portland Cement specification BIS-New Delhi
- I.S: 12330 1988 (reaffirmed 1995) Indian standard specification for sulphate resisting Portland cement
- 15. I.S.: 12600 1989 (reaffirmed 1995) Portland cement, low heat Specification
- 16. I.S.: 10262 1982 Indian standard recommended guidelines for concrete mix Design
- 17. Sp 23 handbook on concrete mixes (based on Indian standards)
- 18. I.S. 13311 (part-1 and 2) 1992 methods of non-destructive testing of concrete. part-1 ultrasonic pulse velocity, part-2 rebound hammer.

Course Name : Civil Engineering Group Course Code : CE/CR/CS/CV Semester : Fifth for CE/CR/CS and Sixth for CV Subject Title : Design of Steel Structures Subject Code : 17505

Teaching and Examination Scheme:

Teac	hing Scl	neme		Examination Scheme				
TH	TU	PR	PAPER HRS	TH	PR	OR	TW	TOTAL
03		02	04	100			50@	150

NOTE:

> Two tests each of 25 marks to be conducted as per the schedule given by MSBTE.

> Total of tests marks for all theory subjects are to be converted out of 50 and to be entered in mark sheet under the head Sessional Work (SW).

Rationale:

Design of Steel Structures is a technological subject. Steel is commonly used as a construction material for various steel structures such as steel girders, steel bridges, steel trusses, columns, towers, gantry girders, chimney, railway bridges, industrial buildings, water tanks, etc. For the design of steel structures, the properties of steel, different steel sections, various grades and strength characteristics of steel are required. The analysis and design of the steel members in the curriculum is to be done as per IS:800-2007.

The topic on different types of loads will be useful for finding different stresses, members and then deciding the section for the members of the structures. The topic on design of joints will be useful for designing bolted and welded connections. The topic on design of tension and compression members will be useful for the design of relevant members in roof trusses.

The topic on design of beams, columns with column bases and steel roof truss will be useful for the complete design of steel structure.

The total content of this subject will be useful for developing insight for the design concepts and will help student in effective supervision and quality control on site.

General Objectives:

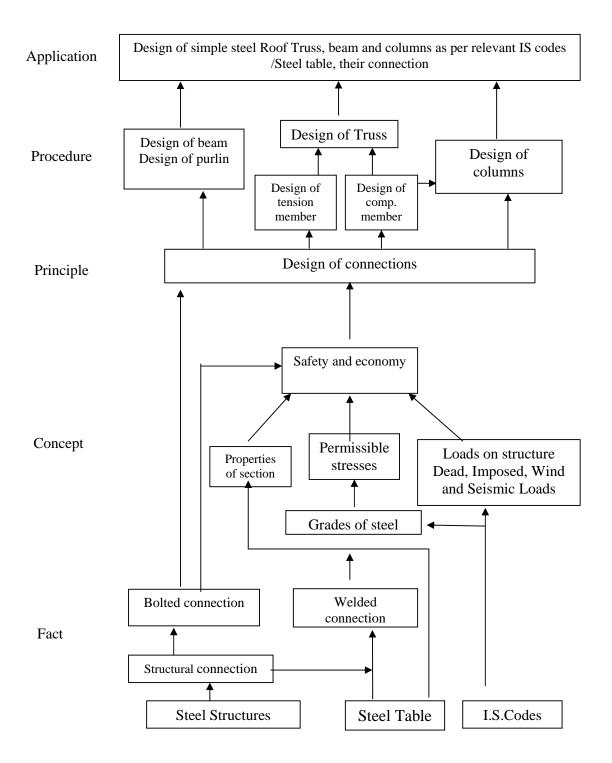
Students will be able to:

- 1) Understand the analysis of forces acting on different members and select proper material and sections from steel table.
- 2) Understand the design of tension members, compression members, beams, purlins, column bases and steel roof trusses and understand design values for members using IS 800-2007.
- 3) Understand and interpret the fabrication drawings and structural drawings.
- 4) Understand the drawings of designed sections of steel roof truss and its connections.

w.e.f Academic Year 2012-13

5) Understand the use of IS 875-1987 part I to IV, provisions for dead loads, live loads and wind loads and seismic loads (Earthquake loads)

Learning Structure:



Contents: Theory

Topic and contents	Hours	Marks
Topic 1. Introduction		
Specific Objectives:		
State various grades of steel and their strength parameters		
List various properties of steel sections used for steel structures.		
➤ Use steel table and IS code for finding different properties of steel		
sections.		
Contents :		
• Advantages and disadvantages of steel as construction material.		
• Overview of common steel structures: Functions and		
components of common steel structures like steel towers, roof trusses,		
steel water tanks, steel bridges, gantry and crane girders, steel		
columns, steel chimney, building frames		
• Types of sections used, Grades of steel and strength	03	08
Characteristics use of steel table IS 808-1989. Typical stress-		
strain graph for mild steel and salient points in it		
• Types of loads coming on steel structures according to IS 875-1987		
part I to IV a) Dead loads b) Live loads c) Impact load d) Snow loads		
• Loads due to seismic forces - Definition, Methods of calculating		
seismic forces (IS 1893-2002), Zone factor (Z), Importance factor (I),		
Response reduction factor (R), Fundamental natural period (T). (No		
numerical problems)		
• Methods of Design: Working stress method, Limit State Method.		
• Introduction to Limit State Method of design: Meaning and types of		
limit states, loads, design criteria, limit states of strength, limit states		
of serviceability. Factors of safety and load factors.		
Topic 2. Joints in Steel Structures (Limit State Method):		
Specific Objectives :-		
State types of steel joints and their modes of failure.		
Design bolted and welded steel joints.		
Content:		
a) Bolted connections :		
• Type of bolts: Black bolts and High strength bolts and their use. Types		
of joints and failure modes. Specifications for cross-sectional area,		
pitch, spacing, gauge, end distance, edge distance, bolt holes for bolted		
connections	0.5	1.5
• Design strength of bolt in shear, tension and bearing	06	16
• Analysis and design of bolted joints for axially loaded single and		
double angle members		
• Diagrams of beam-to-beam and beam-to-column bolted connections		
(No numerical problems)		
b) Welded connections :		
• Introduction and types of welds – butt and fillet. Advantages and		
disadvantages of welded connections, size of weld, throat thickness		
• Analysis and design of welded joint (only fillet weld) for single and		
double angle members subjected to axial load.		
Topic 3. Design of Tension Members (Limit State Method)		
Specific Objectives :	00	10
State different types of tension members.	08	16
List types of steel sections used for tension members.		

\checkmark	Analyze and design tension member connected by bolted and		
	welded joints		
Conte	nts :-		
•	Design of Tension Members:		
	Types of sections used. Design strength governed by yielding of		
	section, rupture of net cross-section and block shear.		
•	Analysis and design of axially loaded single angle and double angle		
	tension members with bolted and welded connections.		
Topic	4. Design of Compression Members (Limit State Method)		
•	Specific Objectives :-		
\triangleright	State different types of steel sections used for compression members		
	Analyze and design compression member connected by bolted and		
	welded joints		
Conte			
•	Types of steel sections used for compression members, effective		
	length, radius of gyration, slenderness ratio and its limits, design		
	compressive stress.	08	16
•	Analysis and design of axially loaded continuous angle struts	00	10
-	connected by bolted and welded connections with gusset plate. Limits		
	of width to thickness ratios to prevent local buckling.		
•	Stanchions and columns – Meaning and diagrams of simple and built-		
•	up sections (two angles, two I-sections, two channels placed back to		
	back and toe to toe). No numerical problems.		
•	Introduction to lacing and battening: Meaning and purpose. Diagrams		
•	of single and double lacing and battening system. No design.		
Tonio	5. Beams (Limit State Method)		
-	ic Objectives :-		
-	List different sections used for beams.		
	Draw loading, shear force and bending moment diagram developed in		
	beam due to udl		
\triangleright	Analyze and design of simple beam sections subjected to udl		
Conte			
•	Different steel sections used for beams, simple and built-up sections.		
•		06	12
•	Meaning of Plastic (Class-1), Compact (Class -2), Semi-compact (Class -2) and Slander (Class 4 sections)		
	(Class-3) and Slender (Class-4 sections).		
•	Flexural analysis and design of simple beams (only for Class-4		
	sections) which are laterally supported and subjected to uniformly		
	distributed load		
•	Check for shear and deflections: Meaning and purpose. Diagrams of		
	typical cross sections of bolted and welded plate girder. Diagrams		
	showing components of plate girder.		

 Topic 6. Column Bases (Limit State Method) Specific Objectives :- > Draw components parts of steel foundations. > Draw the sketch of slab base and gusseted base foundations > Analysis and design slab base foundation. Content :- Types of steel foundations- Slab Base foundations, Gusseted base foundations > Design of Slab base foundations Introduction to Gusseted base Foundations: Meaning and purpose. No numerical problems on design of gusseted base foundations. 	06	12
 Topic 7. Steel Roof Truss (Limit State Method) Specific Objectives: List types of Steel Roof trusses used in Industries. Analyze and design component parts of Steel Roof truss. Calculate dead load, live load and wind load acting on steel roof truss. Draw the detailed connections of different members at nodal points, connections at column supports. Contents: Types of Steel Roof trusses for different spans (Simple and Compound Fink, Pratt, Howe, Fan, North Light roof truss) Calculation of panel point loads for dead load, live load and wind load as per IS 875-1987. Graphical method of finding forces in different members of truss due to dead load, live load and wind load Force combination table, design of members of truss. Design of angle purlin as per IS recommendations. Arrangement of members at supports and at joints. 	11	20
Total	48	100

PRACTICALS:

Skills to be developed

Intellectual Skills:

- i) Design of structural components of steel structures.
- ii) Interpretation of structural drawings for the components designed.

Motor Skills:

i) Preparing structural drawings for execution of steel structures.

Term work is to be prepared by each student as below.

Term work shall consists of sketchbook and design report of steel roof truss for an industrial building, two full imperial size sheet shall be used for drawings.

List of Practicls:

1. Overview of commonly used steel structures from models, charts, internet, photographs and actual structures.

MSBTE - Final Copy Dt. 30/10/2013

- 2. Understand standard rolled steel sections and use of steel table to determine their properties.
- 3. Understand the salient provisions of I.S. 800 2007
- 4. Understand salient provisions of I.S. 875 1987 and I.S. 1893 2002
- 5. Perform analysis of loads on roof truss as per I.S.875 1987
- 6. Determine axial forces in the members of roof truss using graphical method.
- 7. Design members of steel roof truss as per I.S.800 2007
- 8. Design connections for members and supports of the roof truss as per I.S.800 2007.
- 9. Prepare detailed drawing of designed steel roof truss.
- 10. Understand the erecting procedure of steel structure.
- 11. Understand professional structural drawing of a steel structure.

Learning Resources:

1. Books

Sr. No.	Author	Title	Publisher	
1	Dr. V. L. Shah and	Limit State Design of Steel	Structures Publications,	
1	Mrs. Veena Gore	Structures	Pune	
2	Dr. M. R. Shiyekar	Limit State Design of Steel Structures	PHI Learning	
3	P. Dayarathnam	Design of Steel Structures	S. Chand and Company	
4	Ghose	Analysis and Design Practices of Steel Structures	PHI Learning	
5	Sairam	Design of Steel Structures	Pearson Publication	

2. IS, BIS and International Code

- 1. IS800-2007 Indian Standard code of practice for use of structural steel in general building construction, BIS New Delhi.
- 2. IS-875-1987 Part-1 to 5: Indian Standard Code for Loading Standards.
- 3. IS hand book No. 1 Properties of structural steel rolled section.
- 4. Steel tables.

Course Name : All Branches of Diploma in Engineering & Technology

Course Code : EJ/EN/ET/EX/EV/IC/IE/IS/MU/DE/ME/PG/PT/AE/CE/CS/CR/ CO/CM/IF/ EE/EP/CH/PS/CD/ED/EI/CV/FE/FG/IU/MH/MI/TX/TC/DC/AU Semester : Fifth for EJ/EN/ET/EX/EV/IC/IE/IS/MU/DE/ME/PG/PT/AE/CE/CS/CR/ CO/CM/IF/EE/EP/CH/PS/AU and Sixth for CD/MH/IU/CV/FE/FG/MI/ ED/EI/DC/TC/TX

Subject Title : Behavioural Science

Subject Code : 17075

Teaching and Examination Scheme:

Teac	hing Scl	neme	Examination Scheme					
TH	TU	PR	PAPER HRS	TH	PR	OR	TW	TOTAL
01		02				25 #	25 @	50

Rationale:

With increased globalization and rapid changing business expectations, employers are looking for wide cluster of skills to cater to the changing demand. Personality traits and soft skills are playing a key role in a student's career in this changing scenario. Corporate houses look for soft skills that supplement hard skills.

Addition of behavioural science in curriculum is intended to enhance the efficiency of a person so that he can contribute to overall growth of organisation. It aims at developing insight into leadership, team building, motivation, interpersonal relationship, problem solving, decision making and aspects of personality in a technician's profile. Addition of the topic of organizational culture will further mould him/ her in the organisational role.

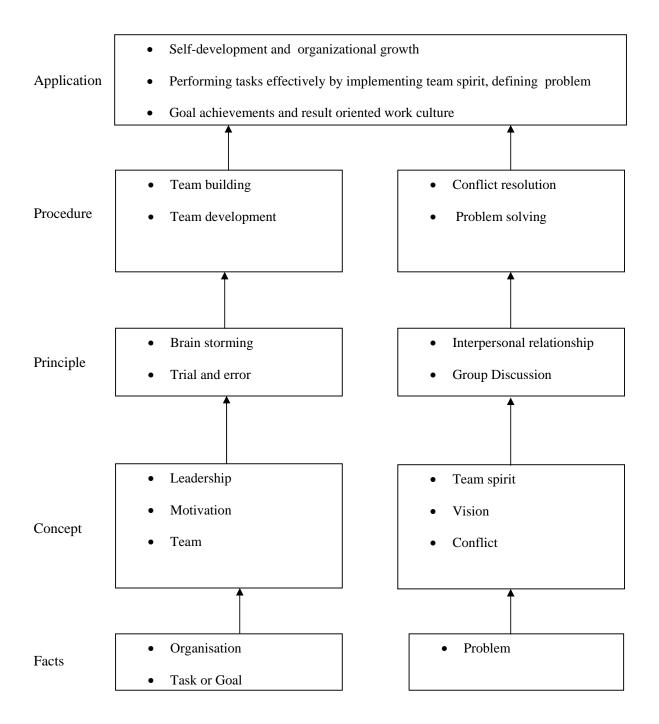
This subject of 'Behavioural Science' provides a broad base in which a technician can develop a successful career in the world of work.

General Objectives:

After studying this subject, the students will be able to:

- 1. Develop him/her as Team leader.
- 2. Use self-motivation and motivate others.
- 3. Build a team and develop team spirit among the team members.
- 4. Improve the interpersonal relationship skills.
- 5. Learn Problem solving and decision making skills.
- 6. Discuss a particular topic in a group and face the interview.

Learning Structure:



Theory:

	Topic and Contents	Hours
Тор	ic 1: Leadership	
1.1	Management Education-History, Development, Importance, Areas of	
	specialization, need and importance of behavioural science	
1.2	Meaning and Types of Leaders, Qualities of leader, Examples	02
1.3	Leadership- Definition, importance, leadership in various organizations	
1.4	Leadership styles-task -people matrix. Persuasive, Authoritative, Democratic,	
	Delegative Leadership styles. Maturity of followers, situational leadership	
Тор	ic 2: Motivation	
2.1	Meaning	
2.2	Importance of Motivation	
2.3	Types of Motivation- Intrinsic, Extrinsic, Examples	02
2.4	Maslow's motivation theory- pyramid of needs, individual and industrial	
	applications	
2.5	Tips for Motivation	
Тор	ic 3: Emotional Intelligence	
3.1	Major concepts - emotion, families of emotion, components of emotional	
	expressions	02
3.2	Emotional intelligence, cognitive intelligence	
3.3	Basic emotional competencies	
Тор	ic 4: Team Building	
4.1	Team- Need, Definition, Difference between group and team	
4.2	Characteristics of a good team	
4.3	Steps in team formation- forming, norming, storming, performing,	
	adjourning	03
4.4	Roles of team members	
4.5	Characteristics of a good team member	
4.6	Types of teams-Work, mgmt, cross functional, quality circle, self-managed	
	team	
Тор	ic 5: Conflict Resolution	
5.1	Definition, types (interpersonal, intrapersonal, groups), indicators of	
	conflicts	
5.2	Sources of conflict - ego, poorly defined authority and responsibility, power,	
	interests, greed, difference in value system, complex work situations	02
5.3	Skills for conflict resolution	03
5.4	Steps in conflict management -Mapping of conflict, negotiation- steps in	
	negotiation,	
5.5	Styles of conflict management- collaborating, competing, cooperating,	
	avoiding, compromising	
Тор	ic 6: Decision Making	
6.1	Importance of decision making	02
6.2	Definition Characteristics of good decision	02
6.3	Characteristics of good decision	

6.4	Types of decisions- programmed, non programmed, strategic, tactical,	
	impulsive	
6.5	Group decision making	
6.6	Steps of decision making	
Тор	ic 7: Interview Techniques	
7.1	Job search opportunities	
7.2	Development of résumé´ and cover letter- essentials of a good résumé´, contents of Résumé´, layout of résumé´, cover letter	
7.3	Group discussion- objectives, do's and don'ts for effective participation, evaluation parameters, suggested topics	02
7.4	Psychometric tests- Aptitude test, guidelines for preparations for aptitude test, Personality test	
7.5	5	
	Total	16

Practical: Skills to be developed:

Intellectual Skills:

- Develop ability to find his strengths
- Select proper source of information.
- Follow the technique of time and stress management.
- Set the goal.

Motor Skills:

- Follow the presentation of body language.
- Work on internet and search for information.
- Prepare slides / transparencies for presentation.

List of Assignments:

01	Case study: Employee motivation and leadership.
02	To build a tower from a given material as a team activity
03	To prepare Jigsaw puzzles (common shapes) from the given jigsaw pieces as a team.
04	Case study on conflict Resolution
05	Assess your style of conflict resolution
06	Decision making activity: of Selection of the best suitable company.
07	Participate in a guided group discussion
08	Assessment of self-aptitude in numerical computation, estimation, data interpretation,
08	mechanical, spatial and abstract reasoning
09	Assessment of self-aptitude in Verbal ability and data checking.
10	Development of résumé and covering letter

Note: Subject teacher shall guide the students in completing the assignments based on above practicals.

Learning Resources: Books:

Sr. No.	Author	Name of Book	Publication
1	Subject Experts-MSBTE	Handbook and assignment book on Development of Life Skills-II	MSBTE
2	Dr. Kumkum Mukherjee	Principles of management and organizational behaviour	Tata McGraw Hill Education Pvt Ltd.
3	Dr.T.Kalyana Chakravarti Dr.T.Latha Chakravarti	Soft Skills for Managers	Biztantra
4	Barun K Mitra	Personality Development and soft skills	Oxford University Press
5	Priyadarshini Patnaik	Group discussion and interview skills	Foundation Books

Course Name : Civil Engineering Group Course Code : CE/CS/CR/CV Semester : Fifth for CE/CR/CS and Sixth for CV Subject Title : Entrepreneurship Development Subject Code : 17057

Teaching and Examination Scheme:

Teac	ching Sch	neme			Examina	tion Schen	ne	
TH	TU	PR	PAPER HRS. TH PR OR TW TOT					TOTAL
		02					25@	25

Rationale:

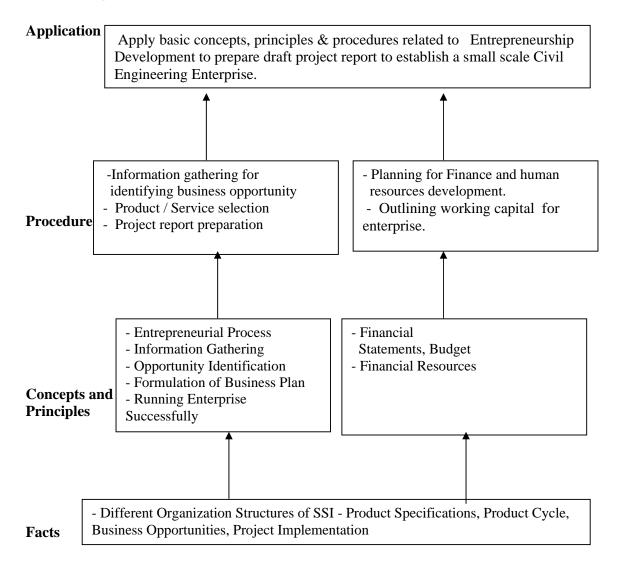
Globalization, liberalization and privatization along with revolution in Information Technology, have thrown up new opportunities that are transforming lives of the masses. Talented and enterprising personalities are exploring such opportunities and translating opportunities into business ventures such as- BPO, Contract Manufacturing, Trading, Service sectors etc. The student community also needs to explore the emerging opportunities. It is therefore necessary to inculcate the entrepreneurial values during their educational tenure. This will help the younger generation in changing their attitude and take the challenging growth oriented tasks instead of waiting for whitecollar jobs. The educational institutions should also demonstrate their uniqueness in the creation of enterprising personalities in their colleges. This subject will help in developing the awareness and interest in entrepreneurship and create employment for others.

General objectives:

Students will be able to

- 1. Appreciate the need of Entrepreneurship development in the context of Globalization and Liberalization
- 2. Develop the entrepreneurial qualities.
- 3. Understand the enterprises establishment process.
- 4. Understand role of various agencies promoting Entrepreneurship development.
- 5. Understand financial and human resource management for an enterprise.
- 6. Draft a detailed project report to start a small enterprise.

Learning Structure:



Theory:

Topics and Contents Topic 1: Small Business Enterprise and Entrepreneurship Development Specific Objectives: Students will be able to, \geq State the need of Entrepreneurship development. \geq Classify enterprises Prepare Profile of successful entrepreneur **Contents:** Concept of Enterprise, Small Business Enterprise, Entrepreneurship, Entrepreneurship • Development. Need of Entrepreneurship Development-Growth of small scale industries and its role in economic development, Govt. Policy in development of SSI, recent industrial policy Characteristics of entrepreneur, classification of entrepreneurs based on functional • characteristics Integrated model of Entrepreneurial development • Profile of successful entrepreneurs. • **Topic 2: Institution Supporting Enterprises Specific Objectives:** Students will be able to. Outline role of various agencies supporting Entrepreneurship development. Shortlist suitable financing agencies for financial assistance. Describe venture capital for establishing an enterprise. **Contents:** Central level institutions- SSI board, KVIC, SIDO, NPC, NSIC, NISIET, NIESBUD, IIE, • EDI. • State level institutions- DI'S, DIC, SFC'S, SIDC'S, SSIDC'S Others- NABARD, Industry associations, NGOs and Research and Development labs • • Concept of Venture capitals. **Topic 3: Establishing Small Business Enterprise Specific Objectives:** Students will be able to, Identify business opportunity considering local needs. Select product/service for the enterprise. Prepare draft for project report. Outline for registration process.

Contents:

- Identifying the business opportunities in civil engineering field
- Steps involved in establishing an enterprise-selection of a project-product/service selection, location selection, project feasibility study, business plan preparation, proforma for project report preparation
- Deciding the constitution of enterprise-sole proprietorship, partnership, corporation, cooperatives and franchising
- Registration-provisional and permanent, arrange for land, machinery and infrastructure

Topic 4: Financial and Human Resources Management Specific Objectives:

Students will be able to,

- Estimate working capital for a small enterprise.
- > Outline aspects of human resource development
- Enlist Laws related to environment and pollution control

Contents:

- Functions of financial management, Estimating working capital
- Functions of human resource development, aspects of human resource development
- Laws related to environment and pollution control

Intellectual Skills:

Skills to be developed.

- Gather information and interpret/ inference of the findings.
- Identify business opportunities.
- Prepare draft project proposal.
- Develop abilities like analysis, problem solving and decision making.
- Develop Risk taking abilities.

List of Assignments:

- 1. Identification of key traits for an entrepreneur (by administering self assessment questionnaire on students to identify strengths and weaknesses)
- 2. Preparation of profile of successful entrepreneur
- 3. Visit to a small civil Engineering business enterprise to interview the entrepreneur, study his business journey and prepare profile.
- 4. Prepare a draft of project report for a small Civil Engineering enterprise.
- 5. Prepare a chart showing various agencies to be contacted for starting an enterprise.

Note: Above assignments shall be completed in tutorial hours.

Learning Resources:

5. Books:

Sr. No.	Title	Author	Publisher	
1	Entrepreneurship and Small Business Management	P. M. Charantimath	Pearson Education, New Delhi	
2	Entrepreneurship Development Small Business Enterprises	P. M. Charantimath	Pearson Education, New Delhi	
3	India land of a Billion Entrepreneurs	Upendra Kachru	Pearson Education, New Delhi	
4	Entrepreneurship Development	CPSC, Manila	Tata Mcgraw-Hill Publishing Company Limited, New Delhi	
5	Entrepreneurship - Successfully	Bruce R.Barringer	Pearson Education, New	
6	Launching New Ventures Stay Hungry Stay Foolish	R.Daunce Ireland Rashmi Bansal	Delhi CIIE, IIM,Ahmedabad	
7	Entrepreneurship	Alpana Trehan	Wiley India, Delhi	
8	Entrepreneurship	Robert Hisrich M.P.Peter D.A.Shephard	Tata Mcgraw-Hill Publishing Company Limited, New Delhi	

6. CDs, PPTs Etc.:

Video Cassettes;

b. 5 Success stories of first generation Entrepreneur

- c. Assessing Entrepreneurial Competencies
- d. Business opportunity selection and guidance
- e. Planning for completion and growth
- f. Problem solving an Entrepreneur skill.
 - Source : EDI study material , Ahmedabad(near village Bhat, via Ahmedabad Airport and Indira Bridge), P.O Bhat-382428, Gujrat Phone No. 079-3969163, 3969153
 - Phone No. 0/9-3969163, 396915
 - Email: ediindia@sancharnet.in
 - Website: www.ediindia.org

12. Websites:

- 1. www.ssi.nic.in
- 2. www.lubindia.org
- 3. www.laghu-udyog.com
- 4. www.techsmall.com
- 5. www.gin.sme.ne.ip
- 6. www.enterweb.org
- 7. www.entrepreneur.com
- 8. www.ediindia.org
- 9. www.bplans.com
- 10. www.sba.gov
- 11. www.pipdic.com
- 12. www.opportunityindia.net

Course Name : Civil Engineering Group Course Code : CE/CS/CR/CV Semester : Fifth for CE/CS/CR and Sixth for CV Subject Title : Professional Practices-III Subject Code : 17058

Teaching and Examination Scheme:

Teaching Scheme Examination Scher				on Scheme				
TH	TU	PR	PAPER HRS					
		03					50@	50

Rationale:

Due to globalization and competition in the private and service sectors, the employment is based either on campus interview competitive test. In such process of selection normally the competencies like general confidence, leadership, and communication and presentation skill, problem solving techniques are normally ascertained through various tests.

The topic on group discussion will provide an opportunity for development of confidence in the students and enhance the communication and presentation skills.

Through information the student will be trained in assessing the information from various means and presenting the information in the specific format.

Various industrial visits will provide an avenue to a student to observe and understand various construction processes in the construction industry. Visits will expose a student to newer and latest technology, material and use of various machines in the construction industry. This will further impose his theoretical knowledge and may encourage him to become versatile in the profession as a diploma engineer.

17058

Practicals: Objectives: To develop the following skills Intellectual Skills:

- 1. Understand Leadership and problem solving skill through group discussion.
- 2. Understand the Preparation of legal documents of project.
- 3. Assess quality control parameters at site.
- 4. Give feasible solution for the burning problems for the benefit of society.

Motor Skills:

- 1. Do Information search?
- 2. Enlist information and data.
- 3. Take Field observations.
- 4. Prepare power point presentation.

Name of the activity	Hours
1. Group Discussion/ Expert Lecture (any one topic per batch)	
Suggested areas are,	
i) Safety measures at construction site	
ii) Green building	06
iii) Disaster Management	
iv) New Trends in Civil Engineering as a service industry/Future challenges in Civil	
Engineering.	
2. Information Search and Data Collection (Any one topic)	
i) Housing project	
ii) Legal documents required for an apartment building, such as P.R Card, 7/12, city	12
survey map, sale-deed, N.A. order, building permission and completion certificate.	
(List and collect all sample documents)	
3. Industrial Visit (Any one)	
i) RCC framed structure building for study of its detail.	
ii) Residential /Public building to study plumbing system	12
iii) Dam/canal/spill-way and gates.	
iv) Water treatment/ sewage treatment plant.	
4. Seminar / Power Point Presentation (Any one)	
The seminar topic should be related to the latest technology/problems pertaining to	10
civil engineering. Each student shall submit a report of 10to20 pages and deliver	18
seminar for 10 minutes.	
Total	48

List of assignment to be done by each student as a term work.

1. Report on Group Discussion

The report should consist of: Name of topic, date of discussion, group size, name of group leader, introduction of the topic, concept, need, procedure, causes, sequence / operation, new trends, preventive measures, benefits to the society, conclusion(report should be of 3 to 5 pages).

2. Report on information search and data collection

The report should consist of: Title, Introduction, Need list of documents / photos / information searched from internet / magazines / reference books / Xerox document from Government Office to be attached and conclusion of the exercise. Help of owner/contractor/site engineer/ architect etc. may be taken.

3. Report on industrial visit

The report should consist of: Title, date of visit, place of visit, address of the project, contact numbers, type of the project, cost of the project/unit, Material Management, Labour Management, Tools and plants management, advanced techniques used, out put of the project, safety measures, flow chart, Xerox copies of plans/layout/drawings and conclusion.

4. Seminar/power point presentation:

The report should consists of: Name of topic, introduction, concept, facts, principles, procedures, latest technology, problem, litrature, solutions, benefits to the society, alternative methods, cost and benefit ratios, feasibility of the project, sample calculations and approximate costing, Xerox copies of drawings, layout, line plan, flow chart, pie chart or any graphical representation and conclusion etc. for the work / topic of the seminar. Presentation of 10 mints is expected.

Learning Resources:

- 1. Indian concrete journal.
- 3. Indian water works association journal.
- 4. Inside outside journal.
- 5. A to Z construction by Mantri Publishing House.
- 6. District Industries Centre Project reports.
- 7. Building bye laws and rules of local bodies/ Town planning Acts.
- 8. Professional communication skills (Revised edition) by A.K. Jain, S. Chand & Co. Ltd New Delhi.
- 9. Technical communication with CD by Kogent Learning solutions by Wiley India Publications.
- 10. Effective Technical communication by Ashraf Rizvi, Tata McGrahill, New Delhi.
- 11. Guide to Presentations third editions by Mary Munter, Pearson Education.
- 12. The ACE of Soft Skills, Attitude, communication, and etiquettes for success, 1st edition by Gopalswamy Ramesh by Pearson Education.
- 13. Internet web sites.
 - www.slideshow.com www. Maharashtra.gov.in

OR

Industrial Training (Optional)

- Students who have completed industrial training in summer vacation after 4th Semester will be granted exemption for activities related to topic 1 to 4.
- These students shall submit report of Industrial training signed and certified by authorities from Industry. Student will give seminar on industry training attended by him.

w.e.f Academic Year 2012-13

• Evaluation will be done on seminar and report submitted by student.

Note:

For the students who have undergone industrial training of four weeks duration in the summer vacation of fourth semester will be assessed as follows:

- 1. Industrial Training report duly certified by competent authority in the industry: 30 Marks
- 2. Seminar on industrial training:

20 Marks